# Maybank

# OCBC Bank (OCBC SP)

# Improving transparency

### Good ESG disclosure levels. Could be better, BUY

OCBC scores a 70 in our enhanced ESG 2.0 methodology - this is above average. The Group is executing on its green financing targets strongly and scores well on workplace inclusivity and diversity. However, we believe OCBC's score could be significantly enhanced by increasing transparency on its Net Zero target and pathways to get there. Also detailed quantifications on operational environmental impacts are needed. Improving NIMs together with increasing North-South capital and wealth flows should support OCBC's earnings momentum going forward, we believe. Maintain BUY.

# Strong Green-financing & management diversity

OCBC has successfully deployed SGD34bn of sustainable financing, making good progress on its SGD50bn by 2025 target. It has also set targets to reaching carbon neutrality from its operations by 2022. Contrastingly, there is limited disclosure on the Group's intended pathway towards Net Zero or a timeline. Separately, on workforce inclusivity, it is notable that women make up 58% of the total compared to our global comparison, HSBC (5 HK, HKD40.30, NR). Importantly, the proportion of women in senior management stands at 39% vs. 32% for HSBC. However, diversity at the Board level is lower with just 25% women, while proportion of independent directors are also lower than global comparisons.

# Notable headroom for greater disclosure levels

We believe more disclosures are needed in areas such as waste and recycling. Similarly, there is limited disclosures on senior management rewards structures for achieving ESG targets. Clarity here would be critical for transparency on the Group's overall sustainability strategy, in our view. Concurrently, there is limited details on OCBC's pathway to capture financed emissions. Improved disclosures here could result in a higher ESG scoring, in our view.

# Margins set to further improve. Maintain BUY.

We expect the strong NIM improvement momentum delivered in 1H22 to flow through to 2H22 as Fed rate hikes get further baked in. At the same time, the Group's gearing towards North-South supply chain and wealth flows gives it earnings visibility. China re-opening could be a near term upside catalyst. Asset quality remains benign so far, but slowing macro conditions increasing provisioning costs need to be watched. Maintain BUY.

FYE Dec (SGD m)	FY20A	FY21A	FY22E	FY23E	FY24E
Operating income	10,139	10,596	12,058	13,152	13,860
Pre-provision profit	5,596	5,729	6,527	7,156	7,431
Core net profit	3,586	4,858	5,813	6,493	6,798
Core EPS (SGD)	0.8	1.1	1.3	1.4	1.5
Core EPS growth (%)	(27.5)	34.9	19.7	11.7	4.7
Net DPS (SGD)	0.3	0.5	0.6	0.7	0.7
Core P/E (x)	12.6	10.5	9.2	8.3	7.9
P/BV (x)	0.9	1.0	1.0	0.9	0.8
Net dividend yield (%)	3.2	4.6	4.9	5.9	6.2
Book value (SGD)	11.09	11.72	12.53	13.37	14.24
ROAE (%)	7.6	9.7	10.9	11.4	11.2
ROAA (%)	0.7	0.9	1.0	1.1	1.1
Consensus net profit	-	-	5,739	6,439	6,751
MKE vs. Consensus (%)	-	-	1.3	0.8	0.7

Thilan Wickramasinghe thilanw@maybank.com (65) 6231 5840

# BUY

SGD 11.93 Share Price 12m Price Target SGD 14.39 (+21%) SGD 14.39 Previous Price Taraet

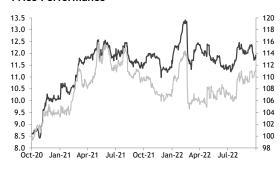
#### **Statistics**

52W nign/low (SGD)	13.41/10.98
3m avg turnover (USDm)	43.7
Free float (%)	72.3
Issued shares (m)	4,257
Market capitalisation	SGD50.8B
	USD35.6B
Madau alaawah al dawa.	

#### Major shareholders LE

21.9%
4.3%
2.1%

#### **Price Performance**



OCBC - (LHS, SGD)	OCBC / Straits	s Times Index -	(RHS, %)

	-1M	-3M	-12M
Absolute (%)	(0)	4	3
Relative to index (%)	3	5	2

Source: FactSet

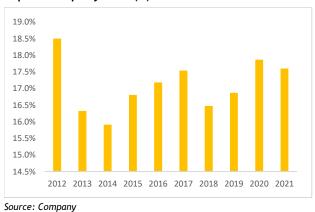


Co. Reg No: 198700034E MICA (P): 099/03/2012

# **Value Proposition**

- Second-largest Singapore bank by assets. Present in Malaysia,
   Indonesia and Greater China.
- Acquired ING's Asia Private Bank and Barclays's wealth units in HK and Singapore to build up wealth management.
- 87.8%-owned subsidiary Great Eastern is a leader in Singapore life insurance.
- Bought Wing Hang Bank (WHB) in HK in 2014 to strengthen its presence in Pearl River Delta. Execution risks remain due to fierce competition
- Strongest capital levels amongst the local banks

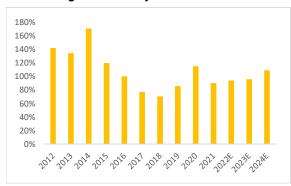
### Capital adequacy ratio (%)



# **Financial Metrics**

- We expect loan growth to slow from 8% YoY in 2021 to 7% YoY in 2022E as regional macro conditions slow
- Higher interest rates should see NIMs expanding 25bps YoY in 2022E and a further 9bps YoY in 2023E
- Costs could remain elevated with CIR reaching 45.6% in 2023E from higher staff and IT spend
- NPLs could remain at 1.5% levels in the medium term as asset growth and asset quality balance out

## Provisioning cover to stay at comfortable levels



Source: Company

# **Price Drivers**



Source: Company, Maybank IBG Research

- 1. Fears of US-China trade war and loan growth decline from property cooling measure
- 2. Start of the Covid-19 pandemic
- 3. Vaccine optimism driven recovery
- 4. Fed rate hike expectations
- 5. Rising inflation, rates driven worries on growth

# **Swing Factors**

# Upside

- Faster than expected improvements in equity & debt markets should drive insurance and trading gains
- Regional market share opportunities for USD funding
- Accretive acquisitions in the banking, wealth or insurance space in focus markets

### Downside

- Increasing macro-volatility resulting in faster than expected asset quality and investment holding declines
- Potential IT system breakdowns or cyberattacks leading to regulatory sanctions
- New Covid variants and lockdowns in key markets

thilanw@maybank.com

OCBC Bank



thilanw@maybank.com

Risk Rating & Score <sup>1</sup>	27.1
Score Momentum <sup>2</sup>	-4.5
Last Updated	03 Oct 2022
Controversy Score <sup>3</sup> (Updated: 03 Oct 2022)	2

Maybank

# **Business Model & Industry Issues**

- The nature of OCBC's business of lending and investments exposes it to multiple risks including environmental, social, money laundering, corruption through its clients. Target for sustainable financing commitment established at SGD50bn by 2025, while 60% of incremental loans in 2021 were classified as sustainable finance
- The industry is facing rising cyber-security and data protection threats as more and more banking goes online especially accelerated by COVID-19 lockdowns. OCBC has had several service disruption issues in the past 10-years (2011 & 2018) due to IT infrastructure failures and faced issues handling SMS phishing scams in 2021
- OCBC has significant private banking and wealth management business exposes through its Bank of Singapore franchise as well as its Great Eastern Insurance subsidiary, which may lead to product governance, business ethics risks.
- We believe OCBC displays no exceptional risks not typical for a large, regional bank for ESG.

# Material E issues

- Potential contagion risks from lending & investment to sectors with ESG issues. OCBC does not provide specific public disclosure on exposure to coal, palm oil, but total commodities exposure is 4% of loans, O&G 4%. Have adopted the Poseidon Principles to drive emissions reductions in shipping portfolios
- Committed to no new coal mining, brown coal, offensive weapons and exploitative labour funding
- OCBC has developed sector specific policies for ESG risk assessment and management. These policies cover all industries identified as 'high risk' by ABS Responsible Financing Guidelines.
- OCBC has set a target to achieve operational carbon neutrality by 2022 for its own emissions

### Material S issues

- Potential financial inclusion risks. OCBC has developed inclusion products for the young, youth and elderly. However, there is limited information on how the group is tackling the under-banked, migrant workers and other socially vulnerable groups
- Increasing digitalisation as a response to financial inclusion.
   60% of new secured consumer loans are approved digitally and all SME accounts are opened digitally (vs. 40% in 2020)
- Employee diversity and equal opportunity risks. Female employees make up 58% of the workforce. While women comprise 39% of leadership roles, only 33% are in senior management
- >75% of wealth management recommended funds carry a minimum BB MSCI ESG rating
- OCBC has a whistleblowing program to escalate employee concerns

# Key G metrics and issues

- Regulators in Hong Kong found against OCBC in a misselling case in 2016 in its private banking arm. The misselling occurred before the entity was acquired by OCBC in 2009
- OCBC has not had any material accounting & tax, lobbying & public policy, sanctions related, data privacy or security controversies in the past 5-yers
- Given the breadth of products offered and the large wealth and PB franchise, fair dealing risks cannot be ignored. The group has a Fair Dealing monitoring program that measure quantitative and qualitative aspects of its performance. OCBC has also set up a Board Level Ethics and Conduct committee
- Significant investments in technology for systems and business integration as well as online banking opens it to material cyber-security risks. The group has developed a framework of policies and practices under corporate risk governance to tackle these issues. Nevertheless, the group has had 2 major digital infrastructure related incidents in the past 10-years
- The Group had SGD330m of additional capital (0.2% CAR) being imposed in 2Q22 by MAS for deficiencies in mitigating risks from SMS phishing scams in 2021
- Corporate Governance Risks. 75% of Board composition is Independent Directors. Gender diversity is low with 25% of female Board representation. In the Management committee this is 25%
- OCBC is a signatory to the UN Global Compact. It produces a sustainability report as part of its Annual Report. The report has been prepared under the ESG standards of SGX, GRI, and the recommendations of TCFD

<u>Risk Rating & Score</u> - derived by Sustainalytics and assesses the company's exposure to unmanaged ESG risks. Scores range between 0 - 50 in order of increasing severity with low/high scores & ratings representing negligible/significant risk to the company's enterprise value, respectively, from ESG-driven financial impacts. <u>2Score Momentum</u> - indicates changes to the company's score since the last update - a <u>negative</u> integer indicates a company's improving risk score; a <u>positive</u> integer indicates a deterioration. <u>3Controversy Score</u> - reported periodically by Sustainalytics in the event of material ESG-related incident(s), with the impact severity scores of these events ranging from Category 0-5 (0 - no reports; 1 - negligible risks; ...; 5 - poses serious risks & indicative of potential structural deficiencies at the company).



	Quantitative parameters (Score: 78)								
	Particulars	Unit	2019	2020	2021	HSBC (2021)			
	Scope 1 GHG emissions	tCO2e	N/A	N/A	237	22,000			
	Scope 2 GHG emissions	tCO2e	71,361	65,188	61,375	307,000			
	Total	tCO2e	N/A	N/A	61,612	329,000			
	Scope 3 GHG emissions	tCO2e	N/A	N/A	278	12,000			
	Total	tCO2e	N/A	N/A	61,890	341,000			
Ε	GHG intensity (Scope 1 and 2)	kgCO2e/emp	N/A	N/A	2,017	1,470			
	Energy consumption	MWh	123,042	114,887	109,790	833,000			
	Water consumption	m3	591,936	507,510	407,051	1,594,000			
	Printing paper from eco-friendly sources	tons	N/A	N/A	N/A	N/A			
	Total waste generated	tons	N/A	N/A	N/A	13,000			
	Cases of environmental non-compliance	number	0	0	0	N/A			
	% of women in workforce	%	59.0%	59.0%	58.0%	52.0%			
	% of women in senior management roles	%	24.0%	39.0%	39.0%	32.0%			
S	Policy, data & framework breaches	number	0	0	0	0			
3	Average training hours per employee	hours	44.2	33.9	45.1	26.3			
	Non-compliance concerning fair dealing								
	outcomes	number	0	0	0	N/A			
	MD/CEO salary as % of reported net profit	%	0.23%	0.24%	0.21%	0.04%			
G	Board salary as % of reported net profit	%	0.08%	0.11%	0.08%	0.05%			
G	Independent directors on the Board	%	64%	64%	75%	85%			
	Female directors on the Board	%	18%	18%	25%	38%			

#### Qualitative Parameters (Score: 50)

- a) is there an ESG policy in place and whether there is a standalone ESG committee or is it part of a risk committee?

  No. It is part of the Risk Committee. However, there is a Sustainability Council chaired by the CEO that supports the Board
- b) is the senior management salary linked to fulfilling ESG targets?

#### Not disclosed

- c) Does the company follow the task force of climate related disclosures (TCFD) framework for ESG reporting?
- Yes

  e) Does the company have a mechanism to capture Scope 3 emissions which parameters are captured?
- Currently OCBC is capturing parameters including business air travel. It is planning to expand expand Scope 3 coverage to align with industry best practices. However, there is no disclosure on when it plans to capture financed emissions.
- f) What are the 2-3 key carbon mitigation/water/waste management strategies adopted by the company?
- It is implementing Green Mark certifications for its building operations and data centres. Similarly, it is reducing water consumption through installing water efficient fittings and aligning for BCA Green Mark standards
- g) Does carbon offset form part of the net zero/carbon neutrality target of the company?
- No. But it has indicated of plans to do so going forward

Target (Score: 75)		
Particulars	Target	Achieved
SGD50bn Sustainable financing target by 2025	50bn	34bn
Carbon neutral opeartions by 2022	0	N/A
Integration of climate-related considerations in to ESG Risk Assessments by 2022 in alignment with TCFD and MAS		
Help 1m vulnerable individuals by 2023 in core markets from a 2017 baseline	1m	N/A
Impact		
NA		
Overall score: 70		
As per our ESG matrix, OCBC (OCBC SP) has an overall score of 70.		

ESG score	Weights	Scores	Final Score
Quantitative	50%	78	39
Qualitative	25%	50	13
Target	25%	75	19
Total			70

OCBC displays a reasonably high degree of transparency in its ESG disclosures. Its overall impact on 'E' has the potential to be higher with more transparent disclosures on waste disposal as well as Scope 3 financed emissions. Strong progress has been made meeting sustainability financing targets. However, we believe disclosures on alignment of senior management rewards towards ESG outcomes is critical going forward.

# Appendix 1

# Methodology of our proprietary ESG scoring

We have evaluated the ESG ratings based on quantitative, qualitative and ESG targets. We assign a score for each of these three parameters. The overall rating is based on the weighted average of the scores: quantitative (50%), qualitative (25%) and ESG target (25%). For the quantitative, qualitative and ESG target, the sub-parameters are assigned a score - '0' for data not available, '+1' for improving trajectory, positive change, 'Yes', better than peers or a positive number if historical is not available and '-1' for declining trajectory, negative change, 'No', lower than peers or a negative number. The total of the scores of all sub-parameters is divided by the total number of sub-parameter to receive the final score of that segment. The inputs of each sub-parameters may be different for different industries depending on the key areas to monitor for each industry. A company should achieve a minimum score of 50 for an average ESG rating.

FYE 31 Dec	FY20A	FY21A	FY22E	FY23E	FY24E
Key Metrics	12.4	10 F	9.2	0.2	7.9
Core P/E (x)	12.6	10.5		8.3	
Core FD P/E (x)	12.6	10.5	9.2	8.3	7.9
P/BV (x)	0.9	1.0 1.1	1.0	0.9	0.8
P/NTA (x)	1.0 3.2	4.6	1.0 4.9	1.0 5.9	0.9
Net dividend yield (%)	3.2	4.0	4.9	5.9	6.2
INCOME STATEMENT (SGD m)					
Interest income	9,143.0	7,425.0	10,114.2	12,194.4	13,601.7
Interest expense	(3,177.0)	(1,570.0)	(2,822.4)	(4,025.9)	(4,952.5)
Net interest income	5,966.0	5,855.0	7,291.8	8,168.5	8,649.2
Net insurance income	899.0	1,334.0	1,307.3	1,372.7	1,441.3
Net fees and commission	2,003.0	2,245.0	2,334.8	2,451.5	2,574.1
Other income	1,271.0	1,162.0	1,124.0	1,158.9	1,195.1
Total non-interest income	4,173.0	4,741.0	4,766.1	4,983.1	5,210.6
Operating income	10,139.0	10,596.0	12,057.9	13,151.6	13,859.8
Staff costs	(2,748.0)	(3,028.0)	(3,542.8)	(3,897.0)	(4,208.8)
Other operating expenses	(1,795.0)	(1,839.0)	(1,988.2)	(2,098.8)	(2,220.2)
Operating expenses	(4,543.0)	(4,867.0)	(5,530.9)	(5,995.8)	(6,429.0)
Pre-provision profit	5,596.0	5,729.0	6,527.0	7,155.8	7,430.7
Loan impairment allowances	(2,043.0)	(873.0)	(510.2)	(659.9)	(691.8)
Other allowances Associates & JV income	0.0	0.0 824.0	0.0	0.0 995.0	0.0
Pretax profit	612.0 <b>4,165.0</b>	5,680.0	865.2 <b>6,882.0</b>	7,490.9	1,094.5 <b>7,833.4</b>
Income tax	(437.0)	(648.0)	(894.7)	(824.0)	(861.7)
Minorities	(437.0)	(174.0)	(174.0)	(174.0)	(174.0)
Discontinued operations	0.0	0.0	0.0	0.0	0.0
Reported net profit	3,586.0	4,858.0	5,813.3	6,492.9	6,797.7
Core net profit	3,586.0	4,858.0	5,813.3	6,492.9	6,797.7
Preferred Dividends	(40.0)	0.0	0.0	0.0	0.0
D. I.					
BALANCE SHEET (SGD m)	50.244.0	F2 204 0	(2,002,2	(7.052.4	74 244 4
Cash & deposits with banks	59,341.0	53,381.0	62,992.2	67,852.4	74,361.6
Sec. under resale agreements	0.0	0.0 9,267.0	0.0 9,359.7	0.0	0.0 9,453.3
Derivatives financial assets  Dealing securities	15,223.0 0.0	9,267.0	9,339.7	9,453.3 0.0	9,453.3
Available-for-sale securities	0.0	0.0	0.0	0.0	0.0
Investment securities	66,434.0	71,286.0	71,813.9	75,477.6	75,124.3
Loans & advances	263,538.0	286,281.0	304,910.5	327,045.8	353,215.9
Central bank deposits	0.0	0.0	0.0	0.0	0.0
Investment in associates/JVs	4,633.0	6,170.0	6,170.0	6,170.0	6,170.0
Insurance assets	0.0	0.0	0.0	0.0	0.0
Fixed assets	4,380.0	4,307.0	4,235.2	4,164.6	4,095.2
Intangible assets	4,837.0	4,774.0	4,774.0	4,774.0	4,774.0
Other assets	103,009.0	106,721.0	112,057.1	113,177.6	114,309.4
Total assets	521,395.0	542,187.0	576,312.6	608,115.3	641,503.7
Deposits from customers	314,907.0	342,395.0	371,186.1	397,414.4	425,734.2
Deposits from banks & FIs	9,586.0	8,239.0	9,062.9	9,969.2	10,168.6
Derivatives financial instruments	15,516.0	9,070.0	9,070.0	9,070.0	9,070.0
Subordinated debt	3,145.0	2,730.0	2,730.0	2,730.0	2,730.0
Other securities in issue	0.0	0.0	0.0	0.0	0.0
Other borrowings	21,210.0	17,385.0	18,254.3	19,167.0	20,125.3
Insurance liabilities	0.0	0.0	0.0	0.0	0.0
Other liabilities	105,855.0	108,030.0	108,030.0	108,030.0	108,030.0
Total liabilities	470,219.0	487,849.0	518,333.3	546,380.6	575,858.1
Share capital	17,833.0	18,040.0	18,040.0	18,040.0	18,040.0
Reserves	30,591.0	33,425.0	37,066.3	40,821.7	44,732.6
Shareholders' funds	48,424.0	51,465.0	55,106.3	58,861.7	62,772.6
Preference shares	1,198.0	1,198.0	1,198.0	1,198.0	1,198.0
Minority interest	1,554.0	1,675.0	1,675.0	1,675.0	1,675.0
Minority interest	,				
Total equity	51,176.0	54,338.0	57,979.3	61,734.7	65,645.6

FYE 31 Dec	FY20A	FY21A	FY22E	FY23E	FY24E
Key Ratios					
Growth (%)					
Net interest income	(5.8)	(1.9)	24.5	12.0	5.9
Non-interest income	(8.1)	13.6	0.5	4.6	4.6
Operating expenses	(4.3)	7.1	13.6	8.4	7.2
Pre-provision profit	(8.6)	2.4	13.9	9.6	3.8
Core net profit	(26.4)	35.5	19.7	11.7	4.7
Gross loans	0.9	8.4	6.6	7.3	8.1
Customer deposits	4.0	8.7	8.4	7.1	7.1
Total assets	6.0	4.0	6.3	5.5	5.5
Profitability (%)					
Non-int. income/Total income	41.2	44.7	39.5	37.9	37.6
Average lending yields	2.38	1.86	2.38	2.68	2.80
Average cost of funds	0.92	0.44	0.73	0.97	1.12
Net interest margin	1.55	1.46	1.71	1.80	1.78
Net income margin	35.37	45.85	48.21	49.37	49.05
Cost/income	44.8	45.9	45.9	45.6	46.4
Liquidity (%)					
Loans/customer deposits	83.7	83.6	82.1	82.3	83.0
Asset quality (%)					
Net NPL	0.1	0.3	0.2	0.1	(0.1)
Gross NPL	1.5	1.5	1.5	1.5	1.4
Net NPF	0.0	0.0	0.0	0.0	0.0
(SP+GP)/average gross loans	0.8	0.3	0.2	0.2	0.2
Loan loss coverage	114.8	90.0	93.7	95.6	109.0
Capital adequacy (%)					
CET1	15.2	15.5	15.5	14.4	14.2
Tier 1 capital	15.8	16.0	16.1	14.9	14.7
Risk-weighted capital	17.9	17.6	17.5	16.2	15.9
Returns (%)					
ROAE	7.6	9.7	10.9	11.4	11.2
ROAA	0.7	0.9	1.0	1.1	1.1
Shareholders equity/assets	9.3	9.5	9.6	9.7	9.8

Source: Company; Maybank IBG Research

### **Research Offices**

#### **ECONOMICS**

Suhaimi ILIAS Chief Economist Malaysia | Philippines | Global (603) 2297 8682 suhaimi\_ilias@maybank-ib.com

**CHUA Hak Bin** 

Regional Thematic Macroeconomist (65) 6231 5830 chuahb@maybank.com

LEE Ju Ye Singapore | Thailand | Indonesia (65) 6231 5844 leejuye@maybank.com

Dr Zamros DZULKAFLI (603) 2082 6818

zamros.d@maybank-ib.com Fatin Nabila MOHD ZAINI

fatinnabila.mohdzaini@maybank-ib.com

Brian LEE Shun Rong (65) 6231 5846

brian.lee1@maybank.com

Luong Thu Huong (65) 6231 8467 hana.thuhuong @maybank.com

Saktiandi SUPAAT (65) 6320 1379 saktiandi@maybank.com.sg

TAN Yanxi (65) 6320 1378 tanyx@maybank.com.sg

(65) 6320 1374 fionalim@maybank.com.sg

### STRATEGY

### Anand PATHMAKANTHAN

(603) 2297 8783 anand.pathmakanthan@maybank-ib.com

# FIXED INCOME

Winson PHOON, FCA (65) 6340 1079 winsonphoon@maybank.com

SE THO Mun Yi, CFA (603) 2074 7606 munyi.st@maybank-ib.com

### PORTFOLIO STRATEGY

CHAN Han Chin (603) 2297 8888 hanchin.chan@maybank-ib.com

ONG Seng Yeov (65) 6231 5839 ongsengyeow@maybank.com

### MIBG SUSTAINABILITY RESEARCH

Head of Sustainability Research (91) 22 4223 2632 jigars@maybank.com

Neerav DALAL (91) 22 4223 2606 neerav@maybank.com

#### **REGIONAL EQUITIES**

Anand PATHMAKANTHAN Head of Regional Equity Research (603) 2297 8783

anand.pathmakanthan@maybank-ib.com WONG Chew Hann, CA Head of ASEAN Equity Research

(603) 2297 8686 wchewh@maybank-ib.com

#### ΜΑΙ ΔΥSΙΔ

Anand PATHMAKANTHAN Head of Research (603) 2297 8783 anand.pathmakanthan@maybank-ib.com

Strategy

WONG Chew Hann, CA (603) 2297 8686 wchewh@maybank-ib.com

Non-Bank Financials (stock exchange)
 Construction & Infrastructure

Desmond CH'NG, BFP, FCA (603) 2297 8680 desmond.chng@maybank-ib.com

Banking & Finance

LIAW Thong Jung (603) 2297 8688 tjliaw@maybank-ib.com • Oil & Gas Services- Regional

Automotive

ONG Chee Ting, CA (603) 2297 8678 ct.ong@maybank-ib.com · Plantations - Regional

YIN Shao Yang, CPA (603) 2297 8916 samuel.y@maybank-ib.com

Gaming - Regional
 Media • Aviation • Non-Bank Financials

TAN Chi Wei, CFA (603) 2297 8690 chiwei.t@maybank-ib.com

• Power • Telcos

WONG Wei Sum, CFA (603) 2297 8679 weisum@maybank-ib.com Property • Glove

Jade TAM (603) 2297 8687 jade.tam@maybank-ib.com · Consumer Staples & Discretionary

Nur Farah SYIFAA (603) 2297 8675 nurfarahsyifaa.mohamadfuad@maybank-ib.com Renewable Energy • REITs

Arvind JAYARATNAM (603) 2297 8692 arvind.jayaratnam@maybank.com
• Petrochemicals • Technology

Shafiq KADIR, CFA

(603) 2297 8691 msshafiqk.abkadir@maybank-ib.com • Healthcare • Software

LOH Yan Jin (603) 2297 8687 lohyanjin.loh@maybank-ib.com • Ports • Shipping

Eugene HOO Yee Hui (603) 2082 6819 eugene.hoo@maybank.com

TEE Sze Chiah Head of Retail Research (603) 2082 6858 szechiah.t@maybank-ib.com · Retail Research

Nik Ihsan RAJA ABDULLAH, MSTA, CFTe (603) 2297 8694 nikmohdihsan.ra@maybank-ib.com

Amirah AZMI

(603) 2082 8769 amirah.azmi@maybank-ib.com

#### SINGAPORE

Thilan WICKRAMASINGHE Head of Research (65) 6231 5840 thilanw@maybank.com • Banking & Finance - Regional

• Consumer

CHUA Su Tye (65) 6231 5842 chuasutye@maybank.com

· REITs - Regional

Eric ONG (65) 6231 5924 ericong@maybank.com • Healthcare • Transport • SMIDs

Kelvin TAN (65) 6231 5837 kelvintan1@maybank.com • Telcos • Industrials

LI Jialin (65) 6231 5845 jialin.li@maybank.com

Jarick SEET (65) 6231 5848 jarick.seet@maybank.com

Technology

REITs

#### **PHILIPPINES**

Jacqui de JESUS Head of Research (63) 2 8849 8840 jacqui.dejesus@maybank.com
• Strategy • Conglomerates

Rachelleen RODRIGUEZ, CFA (63) 2 8849 8843 rachelleen.rodriguez@maybank.com • Banking & Finance • Transport • Telcos

Danhne S7F (63) 2 8849 8847 daphne.sze@maybank.com Consumer

Miguel SEVIDAL (63) 2 8849 8844 miguel.sevidal@maybank.com • REITs • Property • Gaming

Fiorenzo de JESUS (63) 2 8849 8846 fiorenzo.dejesus@maybank.com

• Utilities

### THAILAND

Jesada TECHAHUSDIN CEA (66) 2658 6300 ext 1395 jesada.t@maybank.com • Banking & Finance

Vanida GEISLER, CPA (66) 2658 6300 ext 1394 Vanida.G@maybank.com • Property • REITs

(66) 2658 6300 ext 1393 Yuwanee.P@maybank.com
• Services • Healthcare

Wasu MATTANAPOTCHANART (66) 2658 6300 ext 1392 wasu.m@maybank.com • Telcos

Surachai PRAMUALCHAROENKIT (66) 2658 5000 ext 1470 Surachai.p@maybank.com · Auto · Conmat · Contractor · Steel

Suttatip PEERASUB (66) 2658 5000 ext 1430 suttatip.p@maybank.com • Food & Beverage • Commerce

Jaroonpan WATTANAWONG (66) 2658 5000 ext 1404 jaroonpan.w@maybank.com
• Transportation • Small cap INDONESIA

Jeffrosenberg CHENLIM Head of Research (62) 21 8066 8680 Jeffrosenberg.lim@maybank.com Strategy

Willy GOUTAMA (62) 21 8066 8500 willy.goutama@maybank.com
• Consumer

Richard SUHERMAN (62) 21 8066 8691 richard.suherman@maybank.com
• Metals & Mining

Ftta Rusdiana PUTRA (62) 21 8066 8683 etta.putra@maybank.com Telcos

Satriawan, CTA (62) 21 8066 8682 satriawan@maybank.com Chartist

#### VIETNAM

Quan Trong Thanh Head of Research (84 28) 44 555 888 ext 8184 thanh.quan@maybank.com
Strategy • Banks

Hoang Huy, CFA (84 28) 44 555 888 ext 8181 hoanghuy@maybank.com • Strategy • Technology

Le Nguyen Nhat Chuyen (84 28) 44 555 888 ext 8082 chuyen.le@maybank.com Oil & Gas • Logistics

Nguyen Thi Sony Tra Mi (84 28) 44 555 888 ext 8084 trami.nguyen@maybank.com
Consumer Discretionary

Tyler Manh Dung Nguyen (84 28) 44 555 888 ext 8085 manhdung.nguyen@maybank.com
• Utilities • Property

Tran Thi Thanh Nhan (84 28) 44 555 888 ext 8088 nhan.tran@maybank.com Consumer Staples

Nguyen Le Tuan Loi (84 28) 44 555 888 ext 8088 loi.nguyen@maybank.com Industrials

Nguyen Thi Ngan Tuyen Head of Retail Research (84 28) 44 555 888 ext 8081 tuyen.nguyen@maybank.com • Retail Research

Nguven Thanh Lam (84 28) 44 555 888 ext 8086 thanhlam.nguyen@maybank.com Chartist

#### APPENDIX I: TERMS FOR PROVISION OF REPORT, DISCLAIMERS AND DISCLOSURES

### **DISCLAIMERS**

This research report is prepared for general circulation and for information purposes only and under no circumstances should it be considered or intended as an offer to sell or a solicitation of an offer to buy the securities referred to herein. Investors should note that values of such securities, if any, may fluctuate and that each security's price or value may rise or fall. Opinions or recommendations contained herein are in form of technical ratings and fundamental ratings. Technical ratings may differ from fundamental ratings as technical valuations apply different methodologies and are purely based on price and volume-related information extracted from the relevant jurisdiction's stock exchange in the equity analysis. Accordingly, investors' returns may be less than the original sum invested. Past performance is not necessarily a guide to future performance. This report is not intended to provide personal investment advice and does not take into account the specific investment objectives, the financial situation and the particular needs of persons who may receive or read this report. Investors should therefore seek financial, legal and other advice regarding the appropriateness of investing in any securities or the investment strategies discussed or recommended in this report.

The information contained herein has been obtained from sources believed to be reliable but such sources have not been independently verified by Maybank Investment Bank Berhad, its subsidiary and affiliates (collectively, "Maybank IBG") and consequently no representation is made as to the accuracy or completeness of this report by Maybank IBG and it should not be relied upon as such. Accordingly, Maybank IBG and its officers, directors, associates, connected parties and/or employees (collectively, "Representatives") shall not be liable for any direct, indirect or consequential losses or damages that may arise from the use or reliance of this report. Any information, opinions or recommendations contained herein are subject to change at any time, without prior notice.

This report may contain forward looking statements which are often but not always identified by the use of words such as "anticipate", "believe", "estimate", "intend", "plan", "expect", "forecast", "predict" and "project" and statements that an event or result "may", "will", "can", "should", "could" or "might" occur or be achieved and other similar expressions. Such forward looking statements are based on assumptions made and information currently available to us and are subject to certain risks and uncertainties that could cause the actual results to differ materially from those expressed in any forward looking statements. Readers are cautioned not to place undue relevance on these forward-looking statements. Maybank IBG expressly disclaims any obligation to update or revise any such forward looking statements to reflect new information, events or circumstances after the date of this publication or to reflect the occurrence of unanticipated events.

Maybank IBG and its officers, directors and employees, including persons involved in the preparation or issuance of this report, may, to the extent permitted by law, from time to time participate or invest in financing transactions with the issuer(s) of the securities mentioned in this report, perform services for or solicit business from such issuers, and/or have a position or holding, or other material interest, or effect transactions, in such securities or options thereon, or other investments related thereto. In addition, it may make markets in the securities mentioned in the material presented in this report. One or more directors, officers and/or employees of Maybank IBG may be a director of the issuers of the securities mentioned in this report to the extent permitted by law.

This report is prepared for the use of Maybank IBG's clients and may not be reproduced, altered in any way, transmitted to, copied or distributed to any other party in whole or in part in any form or manner without the prior express written consent of Maybank IBG and Maybank IBG and its Representatives accepts no liability whatsoever for the actions of third parties in this respect.

This report is not directed to or intended for distribution to or use by any person or entity who is a citizen or resident of or located in any locality, state, country or other jurisdiction where such distribution, publication, availability or use would be contrary to law or regulation. This report is for distribution only under such circumstances as may be permitted by applicable law. The securities described herein may not be eligible for sale in all jurisdictions or to certain categories of investors. Without prejudice to the foregoing, the reader is to note that additional disclaimers, warnings or qualifications may apply based on geographical location of the person or entity receiving this report.

### Malaysia

Opinions or recommendations contained herein are in the form of technical ratings and fundamental ratings. Technical ratings may differ from fundamental ratings as technical valuations apply different methodologies and are purely based on price and volume-related information extracted from Bursa Malaysia Securities Berhad in the equity analysis.

#### Singapore

This report has been produced as of the date hereof and the information herein may be subject to change. Maybank Research Pte. Ltd. ("MRPL") in Singapore has no obligation to update such information for any recipient. For distribution in Singapore, recipients of this report are to contact MRPL in Singapore in respect of any matters arising from, or in connection with, this report. If the recipient of this report is not an accredited investor, expert investor or institutional investor (as defined under Section 4A of the Singapore Securities and Futures Act), MRPL shall be legally liable for the contents of this report, with such liability being limited to the extent (if any) as permitted by law.

## Thailand

Except as specifically permitted, no part of this presentation may be reproduced or distributed in any manner without the prior written permission of Maybank Securities (Thailand) Public Company Limited. Maybank Securities (Thailand) Public Company Limited ("MST") accepts no liability whatsoever for the actions of third parties in this respect.

Due to different characteristics, objectives and strategies of institutional and retail investors, the research products of MST Institutional and Retail Research departments may differ in either recommendation or target price, or both. MST reserves the rights to disseminate MST Retail Research reports to institutional investors who have requested to receive it. If you are an authorised recipient, you hereby tacitly acknowledge that the research reports from MST Retail Research are first produced in Thai and there is a time lag in the release of the translated English version.

The disclosure of the survey result of the Thai Institute of Directors Association ("IOD") regarding corporate governance is made pursuant to the policy of the Office of the Securities and Exchange Commission. The survey of the IOD is based on the information of a company listed on the Stock Exchange of Thailand and the market for Alternative Investment disclosed to the public and able to be accessed by a general public investor. The result, therefore, is from the perspective of a third party. It is not an evaluation of operation and is not based on inside information. The survey result is as of the date appearing in the Corporate Governance Report of Thai Listed Companies. As a result, the survey may be changed after that date. MST does not confirm nor certify the accuracy of such survey result.

The disclosure of the Anti-Corruption Progress Indicators of a listed company on the Stock Exchange of Thailand, which is assessed by Thaipat Institute, is made in order to comply with the policy and sustainable development plan for the listed companies of the Office of the Securities and Exchange Commission. Thaipat Institute made this assessment based on the information received from the listed company, as stipulated in the form for the assessment of Anti-corruption which refers to the Annual Registration Statement (Form 56-1), Annual Report (Form 56-2), or other relevant documents or reports of such listed company. The assessment result is therefore made from the perspective of Thaipat Institute that is a third party. It is not an assessment of operation and is not based on any inside information. Since this assessment result as of the date appearing in the assessment result, it may be changed after that date or when there is any change to the relevant information. Nevertheless, MST does not confirm, verify, or certify the accuracy and completeness of the assessment result.

#### US

This third-party research report is distributed in the United States ("US") to Major US Institutional Investors (as defined in Rule 15a-6 under the Securities Exchange Act of 1934, as amended) only by Maybank Securities USA Inc ("MSUS"), a broker-dealer registered in the US (registered under Section 15 of the Securities Exchange Act of 1934, as amended). All responsibility for the distribution of this report by MSUS in the US shall be borne by MSUS. This report is not directed at you if Maybank IBG is prohibited or restricted by any legislation or regulation in any jurisdiction from making it available to you. You should satisfy yourself before reading it that MSUS is permitted to provide research material concerning investments to you under relevant legislation and regulations. All U.S. persons receiving and/or accessing this report and wishing to effect transactions in any security mentioned within must do so with: Maybank Securities USA Inc. 400 Park Avenue, 11th Floor, New York, New York 10022, 1-(212) 688-8886 and not with, the issuer of this report.



#### UK

This document is being distributed by Maybank Securities (London) Ltd ("MSUK") which is authorized and regulated, by the Financial Conduct Authority and is for Informational Purposes only. This document is not intended for distribution to anyone defined as a Retail Client under the Financial Services and Markets Act 2000 within the UK. Any inclusion of a third party link is for the recipients convenience only, and that the firm does not take any responsibility for its comments or accuracy, and that access to such links is at the individuals own risk. Nothing in this report should be considered as constituting legal, accounting or tax advice, and that for accurate guidance recipients should consult with their own independent tax advisers.

#### **DISCLOSURES**

#### **Legal Entities Disclosures**

Malaysia: This report is issued and distributed in Malaysia by Maybank Investment Bank Berhad (15938- H) which is a Participating Organization of Bursa Malaysia Berhad and a holder of Capital Markets and Services License issued by the Securities Commission in Malaysia. Singapore: This report is distributed in Singapore by MRPL (Co. Reg No 198700034E) which is regulated by the Monetary Authority of Singapore. Indonesia: PT Maybank Sekuritas Indonesia ("PTMSI") (Reg. No. KEP-251/PM/1992) is a member of the Indonesia Stock Exchange and is regulated by the Financial Services Authority (Indonesia). Thailand: MST (Reg. No.0107545000314) is a member of the Stock Exchange of Thailand and is regulated by the Ministry of Finance and the Securities and Exchange Commission. Philippines: Maybank Securities Inc (Reg. No.01-2004-00019) is a member of the Philippines Stock Exchange and is regulated by the Securities and Exchange Commission. Vietnam: Maybank Securities Limited (License Number: 117/GP-UBCK) is licensed under the State Securities Commission of Vietnam. Hong Kong: MIB Securities (Hong Kong) Limited (Central Entity No AAD284) is regulated by the Securities and Futures Commission. India: MIB Securities India Private Limited ("MIBSI") is a participant of the National Stock Exchange of India Limited and the Bombay Stock Exchange and is regulated by Securities and Exchange Board of India ("SEBI") (Reg. No. INZ000010538). MIBSI is also registered with SEBI as Category 1 Merchant Banker (Reg. No. INM 000011708) and as Research Analyst (Reg No: INH000000057) US: Maybank Securities USA Inc is a member of/and is authorized and regulated by the FINRA - Broker ID 27861. UK: Maybank Securities (London) Ltd (Reg No 2377538) is authorized and regulated by the Financial Conduct Authority.

### **Disclosure of Interest**

Malaysia: Maybank IBG and its Representatives may from time to time have positions or be materially interested in the securities referred to herein and may further act as market maker or may have assumed an underwriting commitment or deal with such securities and may also perform or seek to perform investment banking services, advisory and other services for or relating to those companies.

Singapore: As of 5 October 2022, Maybank Research Pte. Ltd. and the covering analyst do not have any interest in any companies recommended in this research report.

**Thailand:** MST may have a business relationship with or may possibly be an issuer of derivative warrants on the securities /companies mentioned in the research report. Therefore, Investors should exercise their own judgment before making any investment decisions. MST, its associates, directors, connected parties and/or employees may from time to time have interests and/or underwriting commitments in the securities mentioned in this report.

Hong Kong: As of 5 October 2022, MIB Securities (Hong Kong) Limited and the authoring analyst do not have any interest in any companies recommended in this research report.

India: As of 5 October 2022, and at the end of the month immediately preceding the date of publication of the research report, MIBSI, authoring analyst or their associate / relative does not hold any financial interest or any actual or beneficial ownership in any shares or having any conflict of interest in the subject companies except as otherwise disclosed in the research report. In the past twelve months MIBSI and authoring analyst or their associate did not receive any compensation or other benefits from the subject companies or third party in connection with the research report on any account what so ever except as otherwise disclosed in the research report.

Maybank IBG may have, within the last three years, served as manager or co-manager of a public offering of securities for, or currently may make a primary market in issues of, any or all of the entities mentioned in this report or may be providing, or have provided within the previous 12 months, significant advice or investment services in relation to the investment concerned or a related investment and may receive compensation for the services provided from the companies covered in this report.

#### **OTHERS**

## Analyst Certification of Independence

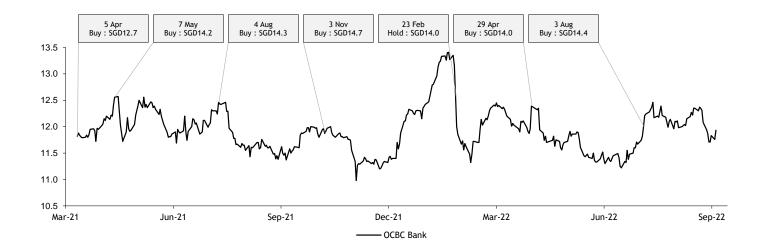
The views expressed in this research report accurately reflect the analyst's personal views about any and all of the subject securities or issuers; and no part of the research analyst's compensation was, is or will be, directly or indirectly, related to the specific recommendations or views expressed in the report.

#### Reminder

Structured securities are complex instruments, typically involve a high degree of risk and are intended for sale only to sophisticated investors who are capable of understanding and assuming the risks involved. The market value of any structured security may be affected by changes in economic, financial and political factors (including, but not limited to, spot and forward interest and exchange rates), time to maturity, market conditions and volatility and the credit quality of any issuer or reference issuer. Any investor interested in purchasing a structured product should conduct its own analysis of the product and consult with its own professional advisers as to the risks involved in making such a purchase.

No part of this material may be copied, photocopied or duplicated in any form by any means or redistributed without the prior consent of Maybank IBG.

### Historical recommendations and target price: OCBC Bank (OCBC SP)



### **Definition of Ratings**

Maybank IBG Research uses the following rating system

BUY Return is expected to be above 10% in the next 12 months (including dividends)

HOLD Return is expected to be between 0% to 10% in the next 12 months (including dividends)

SELL Return is expected to be below 0% in the next 12 months (including dividends)

## **Applicability of Ratings**

The respective analyst maintains a coverage universe of stocks, the list of which may be adjusted according to needs. Investment ratings are only applicable to the stocks which form part of the coverage universe. Reports on companies which are not part of the coverage do not carry investment ratings as we do not actively follow developments in these companies.

# Malaysia

Maybank Investment Bank Berhad (A Participating Organisation of Bursa Malaysia Securities Berhad) 33rd Floor, Menara Maybank, 100 Jalan Tun Perak, 50050 Kuala Lumpur

Tel: (603) 2059 1888; Fax: (603) 2078 4194

Stockbroking Business: Level 8, Tower C, Dataran Maybank, No.1, Jalan Maarof 59000 Kuala Lumpur

Tel: (603) 2297 8888 Fax: (603) 2282 5136

# Philippines

Maybank Securities Inc 17/F, Tower One & Exchange Plaza Ayala Triangle, Ayala Avenue Makati City, Philippines 1200

Tel: (63) 2 8849 8888 Fax: (63) 2 8848 5738

## Sales Trading

Kevin Foy Regional Head Sales Trading kevinfoy@maybank.com Tel: (65) 6636-3620 US Toll Free: 1-866-406-7447

Indonesia Helen Widjaja helen.widjaja@maybank.com (62) 21 2557 1188

New York James Lynch jlynch@maybank-keusa.com Tel: (212) 688 8886

Philippines Keith Roy keith\_roy@maybank.com Tel: (63) 2 848-5288

# Singapore

Maybank Securities Pte Ltd Maybank Research Pte Ltd 50 North Canal Road Singapore 059304

Tel: (65) 6336 9090

# Hong Kong

MIB Securities (Hong Kong) Limited 28/F, Lee Garden Three, 1 Sunning Road, Causeway Bay, Hong Kong

Tel: (852) 2268 0800 Fax: (852) 2877 0104

# Thailand

Maybank Securities (Thailand) PCL 999/9 The Offices at Central World, 20<sup>th</sup> - 21<sup>st</sup> Floor, Rama 1 Road Pathumwan, Bangkok 10330, Thailand

Tel: (66) 2 658 6817 (sales) Tel: (66) 2 658 6801 (research)

London Greg Smith gsmith@maybank.co.uk Tel: (44) 207-332-0221

India Sanjay Makhija sanjaymakhija@maybank.com Tel: (91)-22-6623-2629

# London

Maybank Securities (London) Ltd PNB House 77 Queen Victoria Street London EC4V 4AY, UK

Tel: (44) 20 7332 0221 Fax: (44) 20 7332 0302

# Indonesia

PT Maybank Sekuritas Indonesia Sentral Senayan III, 22<sup>nd</sup> Floor Jl. Asia Afrika No. 8 Gelora Bung Karno, Senayan Jakarta 10270, Indonesia

Tel: (62) 21 2557 1188 Fax: (62) 21 2557 1189

# Vietnam

Maybank Securities Limited Floor 10, Pearl 5 Tower, 5 Le Quy Don Street, Vo Thi Sau Ward, District 3 Ho Chi Minh City, Vietnam

Tel: (84) 28 44 555 888 Fax: (84) 28 38 271 030

## New York

Maybank Securities USA Inc 400 Park Avenue, 11th Floor New York, New York 10022, U.S.A.

Tel: (212) 688 8886 Fax: (212) 688 3500

# India

MIB Securities India Pte Ltd 1101, 11<sup>th</sup> floor, A Wing, Kanakia Wall Street, Chakala, Andheri -Kurla Road, Andheri East, Mumbai City - 400 093, India

Tel: (91) 22 6623 2600 Fax: (91) 22 6623 2604

www.maybank.com/investment-banking www.maybank-keresearch.com

October 5, 2022

12