# CapitaLand Ascendas REIT (CAREIT SP) Front runner in the ESG race

# Highest ESG 2.0 score among industrial REITs

Under our expanded ESG 2.0 scoring, CAREIT attains an above-average score of 67 - the highest among industrial S-REITs. CAREIT has set ambitious targets validated by the Science Based Targets initiative, and well executed on its green financing and green certification goals. Disclosure on Scope 3 emissions and further improvements in board diversity could drive a higher score in our view. New-economy assets of SGD13.4b (81% of AUM) are set to underpin CAREIT's continued growth trajectory. Maintain BUY and DDM-based TP of SGD3.50 (COE: 6.2%, LTG: 2.0%).

# ESG in the right direction

We note CAREIT's consistent improvements in sustainability metrics. CAREIT has targeted to achieve a green rating for all owned and managed assets by 2030, and achieved a c.47%/30% in certifying managed/owned GFA by end-2021. In line with CapitaLand's 2030 Sustainability Master Plan, CAREIT is set to reduce Scope 1 and 2 GHG emissions by 78% by 2030 (vs. 2008 baseline), of which 54% has been realized. Nonetheless, further disclosure in Scope 3 GHG emissions from tenant energy consumption and third-party managed assets could help drive a higher score.

# Green financing instruments in its toolkit

CAREIT stands out to us as a green-financing champion among industrial S-REIT, with c.SGD1.2b (c.19% of its total borrowings of SGD6389m) funded via instruments such as green bonds, green loans and green perps in FY21. Its green financing instruments are subject to conditions that either limit loan proceeds to fund only green projects, or tag margins to CAREIT's ESG performance including ratings. Notably, performance on targets such as green certification, renewable energy and green financing forms part of management's remuneration appraisal.

# Strong balance sheet underpins growth

CAREIT has a solid balance sheet prudently managed with c.36.7% leverage, and c.2.1% cost of borrowing as of 1H22, after the addition of seven US logistics properties (for SGD133.2m at 5.3% NPI yield). CAREIT acquired 1 Buroh Lane cold storage in 3Q22 (for SGD191.9m at 7.0% NPI yield). We believe growth is well supported by its continued AUM expansion.

FYE Dec (SGD m)	FY20A	FY21A	FY22E	FY23E	FY24E
Revenue	1,049	1,227	1,310	1,350	1,385
Net property income	776	921	981	1,012	1,039
Core net profit	431	455	674	702	717
Core EPU (cts)	12.5	22.9	15.1	15.6	15.9
Core EPU growth (%)	(20.1)	83.3	(34.0)	3.3	2.0
DPU (cts)	14.7	15.3	15.9	16.5	16.8
DPU growth (%)	(2.5)	3.9	4.1	3.9	1.9
P/NTA (x)	1.3	1.2	1.1	1.1	1.1
DPU yield (%)	4.9	5.2	5.9	6.1	6.2
ROAE (%)	5.3	9.7	6.1	6.3	6.4
ROAA (%)	3.0	2.8	3.8	3.9	3.9
Debt/Assets (x)	0.31	0.34	0.34	0.35	0.35
Consensus DPU	-	-	15.9	16.3	16.7
MKE vs. Consensus (%)	-	-	(0.1)	1.5	0.5

Li Jialin jialin.li@maybank.com (65) 6231 58456231 5845



# BUY

Share Price	SGD 2.70
12m Price Target	SGD 3.50 (+35%)
Previous Price Target	SGD 3.50

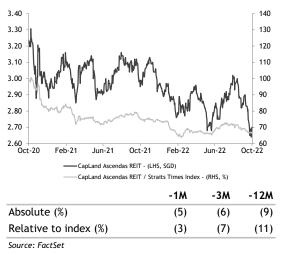
## **Company Description**

Ascendas Real Estate Investment Trust engages in the investment in a portfolio of properties and property related assets.

### Statistics

52w high/low (SGD)	3.13/2.64
3m avg turnover (USDm)	21.6
Free float (%)	82.0
Issued shares (m)	2,925
Market capitalisation	SGD7.9B
	USD5.5B
Major shareholders:	
Temasek	17.7%

#### Price Performance



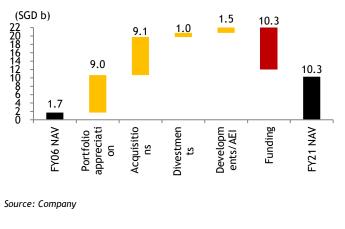
Note: CapitaLand Ascendas REIT (CAREIT SP) formerly known as Ascendas REIT (AREIT SP) with effect from 27 Sep,2022



# Value Proposition

- Second largest listed S-REIT, and first and largest listed within the industrial sub-sector; backed by sponsor Ascendas-Singbridge, acquired by CapitaLand Investment (CLI) in Jul 2019, and now boasts SGD124b in AUM.
- Owns the largest new economy AUM among peers business space & life sciences, logistics and data centres - together represent 81% of its SGD16.4b portfolio.
- Greater clarity on acquisition growth trajectory, with Australian, UK and US assets driving earnings visibility and Singapore properties entrenching business space footprint.
- Proactive portfolio reconstitution has strengthened its balance sheet. We expect management will endeavour to recycle capital into higher-yielding and newer assets.

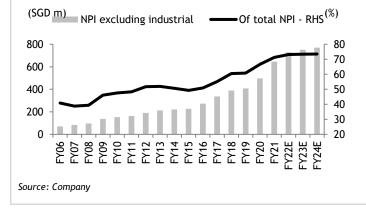
# NAV growth (FY06-21)



# **Financial Metrics**

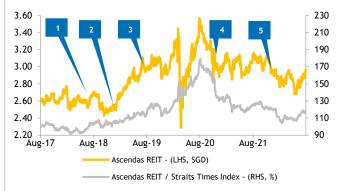
- DPUs for FY21-23E to be resilient given favourable logistics, business parks and hi-specs industrial exposure, and rising contribution from recent overseas acquisitions.
- NPI contribution from the business parks and hi-specs properties has outpaced growth in its broader asset portfolio.
- Overseas acquisitions to further diversify growth drivers from FY21-23E.

# NPI growth profile



# **Price Drivers**

Historical share price trend



Source: Company, Maybank IBG Research

- 1. Jul-18: Announced acquisition of UK logistics portfolio for SGD373.2m at 5.3% NPI yield and plans to scale further into new developed markets.
- 2. Jan-19: CapitaLand announced acquisition of its sponsor for SGD11b, to result in a combined SGD116b AUM.
- 3. Nov-19: Announced acquisition of 28 US and 2 SG business park properties for SGD1.7b from sponsor at 6.5% NPI yield, partly funded by a SGD1.3b rights issue.
- 4. Nov 20: Raised SGD1.2b in new equity, a third to fund the acquisitions of two freehold Class A office properties in San Francisco at +2-3% pa rental escalations.
- 5. Nov-21: Announced plan to redevelop 1 Science Park Drive with CapitaLand Development into new innovation campus to projected 6.3% NPI yield.

# Swing Factors

# Upside

- Earlier-than-expected pick up in leasing demand driving improvement in occupancy.
- Better-than-anticipated rental reversion trend.
- Accretive acquisitions.

# Downside

- Prolonged slowdown in economic activity could reduce demand for industrial space, resulting in lower occupancy and rental rates.
- Termination of long-term leases causing weaker portfolio tenant retention rate.
- Sharper-than-expected rise in interest rates could increase cost of debt and negatively impact earnings, with higher cost of capital lowering valuations.

jialin.li@maybank.com

# ESG@MAYBANK IBG

jialin.li@maybank.com

Risk Rating & Score <sup>1</sup>	11.8 (Low)
Score Momentum <sup>2</sup>	-2.6
Last Updated	04 Oct 2022
Controversy Score <sup>3</sup>	0 - No Reported Incident

# **Business Model & Industry Issues**

- CAREIT draws on its available pool of funds to invest in industrial real estate, carry out asset enhancements, and redevelop
  properties to optimise value for its unitholders. It is susceptible to sustainability-focused investors with strong preference for
  investing in companies that meet specific ESG criteria, given its incessant need for additional capital.
- Its activities relating to permissible investments, leverage limits and annual reporting requirements are closely regulated by the MAS under Singapore's code on collective investment schemes. Independence, real estate and capital markets experience on its board is high, with strong representation by members with international experience, essential in our view, as its overseas portfolio is increasingly a growth platform.
- It has adopted the CapitaLand group's 2030 Sustainability Master Plan, which was unveiled in 2020. It is intended that the SMP will be a dynamic blueprint, with its outlined goals, focus areas and targets that will be reviewed every two years.

# Material E issues

- 94 of its 220 properties (43% by GFA) are under operational control so covered as part of its sustainability reporting; 40 are BCA Green Mark certified, and it targets for all buildings to achieve a minimum green rating by 2030.
- Installed 36 additional EV charging points in Singapore, to a total of 76 across 16 properties, and owns 227 EV charging points globally in FY21 (from 138 in FY20).
- Increased solar panel installation footprint by 2% YoY to 11.4 GWh in FY21, and expected to commence its second phase of works in FY22.
- Starting to implement green leases for its Singapore assets. Has raised SGD1.5b in green financing to-date, accounting for c.23% of total borrowings (from c.7% in FY20).

# **Material S issues**

- Has grown its community-focused capacities with the expansion of its flexible workspace, while AEIs have added collaborative spaces, gyms and end-of-trip facilities.
- CapitaLand provides each employee three days of volunteer service leave to encourage community service contribution; 82% volunteered in FY21 with over 480 hours dedicated (vs 269 hours in FY20).
- CapitaLand has implemented its building capabilities framework to upskill employees, which was rolled out globally in FY20. The average training hours rose to 22 in FY21 (from 17 in FY20).
- Gender diversity improved in FY21, with female representation at 60% (from 44% in FY20) but it declined at the management level to 40% (from 60%).

# Key G metrics and issues

- Externally managed by subsidiaries of sponsor CapitaLand Investment (CLI), which supports its growth via a pipeline of property assets from its development activities, and access to capital markets.
- Board independence is high; it comprises eight members, five of whom including the Chairman are independent, with non-finance/ real estate backgrounds. The CEO is the only executive and non-independent board member.
- Revised computation of management fees (in FY15) in favour of unitholders, with base fee set at 0.5% of adjusted deposited property, and performance fee at 0.1% of adjusted deposited property if DPU growth >2.5% YoY and 0.2% if >5.0% YoY.
- The cumulative remuneration of its key management, including the CEO, has represented <0.9% of the REIT's distributable income since it was first reported in FY17.
- Payout ratio for taxable income has been consistently maintained above the minimum 90% threshold for tax transparency.
- Has grown new economy assets to 81% of AUM as at end-2021 (from 68% at end-2016), helped by a record SGD2.1b of acquisitions completed in FY21.
- Has maintained a sound balance sheet with leverage <38% historically. Its AUM rose c.70% between from 2018-21 due to acquisitions, while leverage stayed low at 35.9% (as of end-Dec 2021) and below the 50% regulatory limit. Scored 'A' for public disclosure in the GRESB survey, and was ranked 3<sup>rd</sup> amongst 45 REITs and business trusts, on the Singapore Governance and Transparency Index 2021.

<u>1Risk Rating & Score</u> - derived by Sustainalytics and assesses the company's exposure to unmanaged ESG risks. Scores range between 0 - 50 in order of increasing severity with low/high scores & ratings representing negligible/significant risk to the company's enterprise value, respectively, from ESG-driven financial impacts. <u>2Score</u> <u>Momentum</u> - indicates changes to the company's score since the last update - a negative integer indicates a company's improving risk score; a positive integer indicates a deterioration. <u>3Controversy Score</u> - reported periodically by Sustainalytics in the event of material ESG-related incident(s), with the impact severity scores of these events ranging from Category 0-5 (0 - no reports; 1 - negligible risks; ...; 5 - poses serious risks & indicative of potential structural deficiencies at the company).

# ESG@MAYBANK IBG

	Quant	itative paramet	ers (Score:42	2)		
	Particulars	Unit	2019	2020	2021	MLT SP (2021)
	Scope 1 GHG emissions	tCO2e	N/A	474	770	1341.1
	Scope 2 GHG emissions	tCO2e	N/A	49591	48764	11002.8
	Total	tCO2e	35467	50065	49535	12343.9
	Scope 3 GHG emissions	tCO2e	N/A	N/A	N/A	N/A
	Total	tCO2e	N/A	50065	49535	12343.9
	GHG intensity (Scope 1 and 2)	kgCO2e/m2	16.29	23.51	21.70	2.37
E	Energy intensity	kWh/sqm	51.64	57.38	55.79	6.2
	Renewable energy generated as % consumption	%	N/A	N/A	6.7	63.5
	Water intensity	m3/m2	0.49-0.97	0.53	0.51	0.102
	Share of recycled water use in operations	%	N/A	N/A	N/A	N/A
	Waste recycled	%	N/A	15.7	4.2	18.3
	Green financing as a % of total borrowing	%	N/A	13.1	19	16.1
	Green certified properties	number	31	34	40	5
	% of women in workforce	%	52	44	60	59
c	% of women in management roles	%	60	38.7	51.5	N/A
3	Work-related injury	number	24	18	22	0
	Work-related fatality	number	0	0	0	0
	MD/CEO salary as % of reported net profit	%	N/A	N/A	N/A	N/A
G	Board salary as % of reported net profit	%	0.15	0.08	0.09	0.16
-0	Independent directors on the Board	%	67	62.5	62.5	58.3
	Female directors on the Board	%	22	12.5	12.5	33
G	MD/CEO salary as % of reported net profit Board salary as % of reported net profit Independent directors on the Board	% % %	N/A 0.15 67	N/A 0.08 62.5	N/A 0.09 62.5	

Qualitative paramaters (Score: 83)

a) is there an ESG policy in place and whether there is a standalone ESG committee or is it part of a risk committee? Yes - as part of CapitaLand Investment Limited, it follows the group level 2030 Sustainability Master Plan. On trust level, it has a Sustainability Committee led by the CEO.

b) is the senior management salary linked to fulfilling ESG targets?

Yes - in FY21, sustainability KPIs were part of the Balanced Scorecard framework in Key Management Personnel's performance appraisals.

c) Does the company follow the task force of climate related disclosures (TCFD) framework for ESG reporting? Yes

d) Does the company do green leasing or has plans to start green leasing or participate in GRESB real estate assessment? Yes

f) What are the 2-3 key carbon mitigation/water/waste management strategies adopted by the company?

It abides by the CLI sustainable policies. (1) Incorporates environment sustainability throughout all stages of any AEI, developments and redevelopments. (2) Biodiversity initiatives are being implemented across Ascends REIT's properties located in the UK and the US. (3) Ascends REIT works with a waste disposal term contractor in Singapore who operates a Materials Recovery Facility. Waste materials such as paper, plastics and metal are treated before being sold to manufacturers as recycled input materials.

g) Does carbon offset form part of the net zero/carbon neutrality target of the company?

Yes

Target (Score: 100)		
Particulars	Target	Achieved
Reduce Scope 1 & 2 GHG emissions (tonnes) by 2030 vs 2008 baseline	78%	54%
Reduce energy intensity vs 2008 baseline	35%	43%
Increase % of renewable energy use in properties	35%	4.3%
Achieve a minimum green rating for all existing buildings	100%	48%
Reduce water consumption intensity	45%	52%
Improve recycling rate in its day-to-day operations	25%	8.1%
Annual ISO 14001 certification for Environmental Management System (EMS)	Maintain	Achieved
Impact		
ŇA		
Overall score: 67		

As per our ESG matrix, Capland Ascendas REIT (CAREIT) has an overall score of 67.

ESG score	Weights	Scores	Final Score
Quantitative	50%	42	21
Qualitative	25%	83	21
Target	25%	100	25
Total			67

FYE 31 Dec	FY20A	FY21A	FY22E	FY23E	FY24E
Key Metrics					
Price/DPU(x)	20.3	19.3	17.0	16.4	16.1
P/BV (x)	1.3	1.2	1.1	1.1	1.1
P/NTA (x)	1.3	1.2	1.1	1.1	1.1
DPU yield (%)	4.9	5.2	5.9	6.1	6.2
FCF yield (%)	6.7	6.0	7.8	8.0	8.2
INCOME STATEMENT (SGD m)					
Revenue	1,049.5	1,226.5	1,310.2	1,350.2	1,385.0
Net property income	776.2	920.8	981.0	1,012.3	1,039.4
Management and trustee fees	(77.3)	(100.9)	(109.9)	(111.6)	(113.2)
Net financing costs	(159.5)	(158.9)	(197.1)	(203.2)	(213.2)
Associates & JV	9.6	3.3	0.5	0.5	0.5
Exceptionals	(54.8)	365.5	0.0	0.0	0.0
Other pretax income/expenses	0.0	0.0	0.0	0.0	0.0
Pretax profit	494.2	1,029.8	674.5	698.0	713.5
Income tax	(37.2)	(86.5)	(40.5)	(41.9)	(42.8)
Minorities	0.0	0.0	0.0	0.0	0.0
Discontinued operations	0.0	0.0	0.0	0.0	0.0
Total return avail to unitholders	457.1	943.4	634.1	656.1	670.7
Core net profit	430.6	455.3	674.3	701.8	716.7
Distributable inc to unitholders	538.4	630.0	667.6	694.7	709.5
BALANCE SHEET (SGD m)	270.0	2/0 5	275.2	202.2	289.5
Cash & Short Term Investments	278.0	368.5	275.3	282.3	
Accounts receivable	0.0	0.0	0.0	0.0	0.0
Property, Plant & Equip (net)	0.0	0.0	0.0	0.0	0.0
Inverstment properties	14,577.4	17,144.4	17,390.9	17,638.7	17,887.7
Intangible assets	0.0	0.0 35.2	0.0 35.2	0.0	0.0
Investment in Associates & JVs Other assets	112.4 155.4	182.3	182.3	35.2 182.3	35.2 182.3
Total assets					
	1 <b>5,123.2</b> 0.0	<b>17,730.5</b> 0.0	<b>17,883.8</b> 0.0	1 <b>8,138.5</b> 0.0	<b>18,394.7</b> 0.0
ST interest bearing debt	297.6	385.9	385.9	385.9	385.9
Accounts payable	4,682.0	6,084.3	6,134.3	6,284.3	6,434.3
LT interest bearing debt Other liabilities	4,082.0 953.1	983.0	983.0	983.0	983.0
Total Liabilities	5,932.7	7,453.3	7,503.3	7,653.3	7,803.3
Shareholders Equity	9,190.6	10,277.2	10,380.4	10,485.2	10,591.4
Minority Interest	0.0	0.0	0.0	0.0	0.0
Total shareholder equity	9,190.6	10,277.2	10,380.4	10,485.2	10,591.4
Total liabilities and equity	15,123.2	17,730.5	17,883.8	18,138.5	18,394.7
CASH FLOW (SGD m)	729.5	735.7	879.9	913.5	938.4
Cash flow from operations Capex	(0.0)	(0.0)	(0.0)	(0.0)	(0.0)
•			. ,	. ,	. ,
Acquisitions & investments	(889.8)	(1,884.4)	(150.0)	(150.0) 0.0	(150.0)
Disposal of FA & investments Dividend income from associates	0.0 0.0	0.0 0.0	0.0 0.0	0.0	0.0
			0.0	0.0	0.0 0.5
Other investing cash flow	(95.6)	(30.3)			
CF from investing activities	(985.4) (507.0)	(1,914.7) (278 5)	(149.5)	(149.5)	(149.5)
Dividends paid	(597.9)	(378.5)	(667.6)	(694.7)	(709.5)
Interest expense	(140.9)	(129.1)	(197.1)	(203.2)	(213.2)
Change in debt	51.9	1,377.9	50.0	150.0	150.0
Equity raised / (purchased)	1,165.4	407.1	(9.0)	(9.0)	(9.0)
Other financial activities	0.0	0.0	0.0	0.0	0.0
CF from financing activities	478.5	1,277.4	(823.6)	(757.0)	(781.7)
Effect of exchange rate changes	0.8	1.1	0.0	0.0	0.0
Net cash flow	223.4	99.4	(93.2)	7.0	7.2

FYE 31 Dec	FY20A	FY21A	FY22E	FY23E	FY24E
Key Ratios					
Growth ratios (%)					
Revenue growth	18.4	16.9	6.8	3.1	2.6
Net property income growth	19.5	18.6	6.5	3.2	2.7
Core net profit growth	(0.3)	5.8	48.1	4.1	2.1
Distributable income growth	10.9	17.0	6.0	4.1	2.1
Profitability ratios (%)					
Net property income margin	74.0	75.1	74.9	75.0	75.0
Core net profit margin	41.0	37.1	51.5	52.0	51.7
Payout ratio	117.8	66.8	105.3	105.9	105.8
DuPont analysis					
Total return margin (%)	43.6	76.9	48.4	48.6	48.4
Gross revenue/Assets (x)	0.1	0.1	0.1	0.1	0.1
Assets/Equity (x)	1.6	1.7	1.7	1.7	1.7
ROAE (%)	5.3	9.7	6.1	6.3	6.4
ROAA (%)	3.0	2.8	3.8	3.9	3.9
Leverage & Expense Analysis					
Asset/Liability (x)	2.5	2.4	2.4	2.4	2.4
Net gearing (%) (excl. perps)	47.9	55.6	56.4	57.2	58.0
Net interest cover (x)	4.4	5.2	4.4	4.4	4.3
Debt/EBITDA (x)	6.7	7.4	7.0	7.0	6.9
Capex/revenue (%)	0.0	0.0	0.0	0.0	0.0
Net debt/ (net cash)	4,404.0	5,715.8	5,859.1	6,002.0	6,144.9
Debt/Assets (x)	0.31	0.34	0.34	0.35	0.35

Source: Company; Maybank IBG Research

# **Research Offices**

#### ECONOMICS

Suhaimi ILIAS Chief Economist Malaysia | Philippines | Global (603) 2297 8682 suhaimi\_ilias@maybank-ib.com

CHUA Hak Bin Regional Thematic Macroeconomist (65) 6231 5830 chuahb@maybank.com

LEE Ju Ye Singapore | Thailand | Indonesia (65) 6231 5844 leejuye@maybank.com

Dr Zamros DZULKAFLI (603) 2082 6818 zamros.d@maybank-ib.com

Fatin Nabila MOHD ZAINI (603) 2297 8685 fatinnabila.mohdzaini@mavbank-ib.com

Brian LEE Shun Rong (65) 6231 5846 brian.lee1@maybank.com

Luong Thu Huong (65) 6231 8467 hana.thuhuong @maybank.com

#### FX

Saktiandi SUPAAT Head of FX Research (65) 6320 1379 saktiandi@maybank.com.sg

TAN Yanxi (65) 6320 1378 tanyx@maybank.com.sg

Fiona LIM (65) 6320 1374 fionalim@maybank.com.sg

#### STRATEGY

Anand PATHMAKANTHAN ASEAN (603) 2297 8783 anand.pathmakanthan@maybank-ib.com

FIXED INCOME

Winson PHOON, FCA Head of Fixed Income (65) 6340 1079 winsonphoon@maybank.com

SE THO Mun Yi, CFA (603) 2074 7606 munyi.st@maybank-ib.com

#### PORTFOLIO STRATEGY

CHAN Han Chin (603) 2297 8888 hanchin.chan@maybank-ib.com

ONG Seng Yeow (65) 6231 5839 ongsengyeow@maybank.com

#### MIBG SUSTAINABILITY RESEARCH

Jigar SHAH Head of Sustainability Research (91) 22 4223 2632 jigars@maybank.com

Neerav DALAL (91) 22 4223 2606 neerav@maybank.com

# REGIONAL EQUITIES

Anand PATHMAKANTHAN Head of Regional Equity Research (603) 2297 8783 anand.pathmakanthan@maybank-ib.com

WONG Chew Hann, CA Head of ASEAN Equity Research (603) 2297 8686 wchewh@maybank-ib.com

#### MALAYSIA

Anand PATHMAKANTHAN Head of Research (603) 2297 8783 anand.pathmakanthan@maybank-ib.com Strategy

WONG Chew Hann, CA (603) 2297 8686 wchewh@maybank-ib.com • Non-Bank Financials (stock exchange) • Construction & Infrastructure

Desmond CH'NG, BFP, FCA (603) 2297 8680 desmond.chng@maybank-ib.com • Banking & Finance

LIAW Thong Jung (603) 2297 8688 tjliaw@maybank-ib.com • Oil & Gas Services- Regional • Automotive

ONG Chee Ting, CA (603) 2297 8678 ct.ong@maybank-ib.com • Plantations - Regional

YIN Shao Yang, CPA (603) 2297 8916 samuel.y@maybank-ib.com • Gaming - Regional • Media • Aviation • Non-Bank Financials

TAN Chi Wei, CFA (603) 2297 8690 chiwei.t@maybank-ib.com • Power • Telcos

WONG Wei Sum, CFA (603) 2297 8679 weisum@maybank-ib.com • Property • Glove

Jade TAM (603) 2297 8687 jade.tam@maybank-ib.com • Consumer Staples & Discretionary

Nur Farah SYIFAA (603) 2297 8675 nurfarahsyifaa.mohamadfuad@maybank-ib.com • Renewable Energy • REITs

Arvind JAYARATNAM (603) 2297 8692 arvind.jayaratnam@maybank.com • Petrochemicals • Technology

Shafiq KADIR, CFA (603) 2297 8691 msshafiqk.abkadir@maybank-ib.com • Healthcare • Software

LOH Yan Jin (603) 2297 8687 lohyanjin.loh@maybank-ib.com • Ports • Shipping

Eugene HOO Yee Hui (603) 2082 6819 eugene.hoo@maybank.com

TEE Sze Chiah Head of Retail Research (603) 2082 6858 szechiah.t@maybank-ib.com • Retail Research

Nik Ihsan RAJA ABDULLAH, MSTA, CFTe (603) 2297 8694 nikmohdihsan.ra@maybank-ib.com • Chartist

Amirah AZMI (603) 2082 8769 amirah.azmi@maybank-ib.com • Retail Research

#### SINGAPORE

Thilan WICKRAMASINGHE Head of Research (65) 6231 5840 thilanw@maybank.com • Banking & Finance - Regional • Consumer

Eric ONG (65) 6231 5924 ericong@maybank.com • Healthcare • Transport • SMIDs

Kelvin TAN (65) 6231 5837 kelvintan1@maybank.com • Telcos • Industrials

LI Jialin (65) 6231 5845 jialin.li@maybank.com • REITs

Jarick SEET (65) 6231 5848 jarick.seet@maybank.com • Technology

PHILIPPINES Jacqui de JESUS Head of Research (63) 2 8849 8840 jacqui. dejesus@maybank.com • Strategy • Conglomerates

Rachelleen RODRIGUEZ, CFA (63) 2 8849 8843 rachelleen.rodriguez@maybank.com • Banking & Finance • Transport • Telcos

Daphne SZE (63) 2 8849 8847 daphne.sze@maybank.com

Miguel SEVIDAL (63) 2 8849 8844 miguel.sevidal@maybank.com • REITs • Property • Gaming

Fiorenzo de JESUS (63) 2 8849 8846 fiorenzo.dejesus@maybank.com • Utilities

#### THAILAND

Jesada TECHAHUSDIN, CFA (66) 2658 6300 ext 1395 jesada.t@maybank.com • Banking & Finance

Vanida GEISLER, CPA (66) 2658 6300 ext 1394 Vanida.G@maybank.com • Property • REITs

Yuwanee PROMMAPORN (66) 2658 6300 ext 1393 Yuwanee.P@maybank.com • Services • Healthcare

Wasu MATTANAPOTCHANART (66) 2658 6300 ext 1392 wasu.m@maybank.com • Telcos

Surachai PRAMUALCHAROENKIT (66) 2658 5000 ext 1470 Surachai.p@maybank.com • Auto • Conmat • Contractor • Steel

Suttatip PEERASUB (66) 2658 5000 ext 1430 suttatip.p@maybank.com • Food & Beverage • Commerce

Jaroonpan WATTANAWONG (66) 2658 5000 ext 1404 jaroonpan.w@maybank.com • Transportation • Small cap

#### INDONESIA

Jeffrosenberg CHENLIM Head of Research (62) 21 8066 8680 Jeffrosenberg.lim@maybank.com • Strategy

Willy GOUTAMA (62) 21 8066 8500 willy.goutama@maybank.com • Consumer

Richard SUHERMAN (62) 21 8066 8691 richard.suherman@maybank.com • Metals & Mining

Etta Rusdiana PUTRA (62) 21 8066 8683 etta.putra@maybank.com • Telcos

Satriawan, CTA (62) 21 8066 8682 satriawan@maybank.com • Chartist

#### VIETNAM

Quan Trong Thanh Head of Research (84 28) 44 555 888 ext 8184 thanh.quan@maybank.com • Strategy • Banks

Hoang Huy, CFA (84 28) 44 555 888 ext 8181 hoanghuy@maybank.com • Strategy • Technology

Le Nguyen Nhat Chuyen (84 28) 44 555 888 ext 8082 chuyen.le@maybank.com • Oil & Gas • Logistics

Nguyen Thi Sony Tra Mi (84 28) 44 555 888 ext 8084 trami.nguyen@maybank.com • Consumer Discretionary

Tyler Manh Dung Nguyen (84 28) 44 555 888 ext 8085 manhdung.nguyen@maybank.com • Utilities • Property

Tran Thi Thanh Nhan (84 28) 44 555 888 ext 8088 nhan.tran@maybank.com • Consumer Staples

Nguyen Le Tuan Loi (84 28) 44 555 888 ext 8088 loi.nguyen@maybank.com • Industrials

Nguyen Thi Ngan Tuyen Head of Retail Research (84 28) 44 555 888 ext 8081 tuyen.nguyen@maybank.com • Retail Research

Nguyen Thanh Lam (84 28) 44 555 888 ext 8086 thanhlam.nguyen@maybank.com • Chartist

## APPENDIX I: TERMS FOR PROVISION OF REPORT, DISCLAIMERS AND DISCLOSURES

## DISCLAIMERS

This research report is prepared for general circulation and for information purposes only and under no circumstances should it be considered or intended as an offer to sell or a solicitation of an offer to buy the securities referred to herein. Investors should note that values of such securities, if any, may fluctuate and that each security's price or value may rise or fall. Opinions or recommendations contained herein are in form of technical ratings and fundamental ratings. Technical ratings may differ from fundamental ratings as technical valuations apply different methodologies and are purely based on price and volume-related information extracted from the relevant jurisdiction's stock exchange in the equity analysis. Accordingly, investors' returns may be less than the original sum invested. Past performance is not necessarily a guide to future performance. This report is not intended to provide personal investment advice and does not take into account the specific investment objectives, the financial situation and the particular needs of persons who may receive or read this report. Investors should therefore seek financial, legal and other advice regarding the appropriateness of investing in any securities or the investment strategies discussed or recommended in this report.

The information contained herein has been obtained from sources believed to be reliable but such sources have not been independently verified by Maybank Investment Bank Berhad, its subsidiary and affiliates (collectively, "Maybank IBG") and consequently no representation is made as to the accuracy or completeness of this report by Maybank IBG and it should not be relied upon as such. Accordingly, Maybank IBG and its officers, directors, associates, connected parties and/or employees (collectively, "Representatives") shall not be liable for any direct, indirect or consequential losses or damages that may arise from the use or reliance of this report. Any information, opinions or recommendations contained herein are subject to change at any time, without prior notice.

This report may contain forward looking statements which are often but not always identified by the use of words such as "anticipate", "believe", "estimate", "intend", "plan", "expect", "forecast", "predict" and "project" and statements that an event or result "may", "will", "can", "should", "could" or "might" occur or be achieved and other similar expressions. Such forward looking statements are based on assumptions made and information currently available to us and are subject to certain risks and uncertainties that could cause the actual results to differ materially from those expressed in any forward looking statements. Readers are cautioned not to place undue relevance on these forward-looking statements. Maybank IBG expressly disclaims any obligation to update or revise any such forward looking statements to reflect new information, events or circumstances after the date of this publication or to reflect the occurrence of unanticipated events.

Maybank IBG and its officers, directors and employees, including persons involved in the preparation or issuance of this report, may, to the extent permitted by law, from time to time participate or invest in financing transactions with the issuer(s) of the securities mentioned in this report, perform services for or solicit business from such issuers, and/or have a position or holding, or other material interest, or effect transactions, in such securities or options thereon, or other investments related thereto. In addition, it may make markets in the securities mentioned in the material presented in this report. One or more directors, officers and/or employees of Maybank IBG may be a director of the issuers of the securities mentioned in this report to the extent permitted by law.

This report is prepared for the use of Maybank IBG's clients and may not be reproduced, altered in any way, transmitted to, copied or distributed to any other party in whole or in part in any form or manner without the prior express written consent of Maybank IBG and Maybank IBG and its Representatives accepts no liability whatsoever for the actions of third parties in this respect.

This report is not directed to or intended for distribution to or use by any person or entity who is a citizen or resident of or located in any locality, state, country or other jurisdiction where such distribution, publication, availability or use would be contrary to law or regulation. This report is for distribution only under such circumstances as may be permitted by applicable law. The securities described herein may not be eligible for sale in all jurisdictions or to certain categories of investors. Without prejudice to the foregoing, the reader is to note that additional disclaimers, warnings or qualifications may apply based on geographical location of the person or entity receiving this report.

#### Malaysia

Opinions or recommendations contained herein are in the form of technical ratings and fundamental ratings. Technical ratings may differ from fundamental ratings as technical valuations apply different methodologies and are purely based on price and volume-related information extracted from Bursa Malaysia Securities Berhad in the equity analysis.

#### Singapore

This report has been produced as of the date hereof and the information herein may be subject to change. Maybank Research Pte. Ltd. ("MRPL") in Singapore has no obligation to update such information for any recipient. For distribution in Singapore, recipients of this report are to contact MRPL in Singapore in respect of any matters arising from, or in connection with, this report. If the recipient of this report is not an accredited investor, expert investor or institutional investor (as defined under Section 4A of the Singapore Securities and Futures Act), MRPL shall be legally liable for the contents of this report, with such liability being limited to the extent (if any) as permitted by law.

## Thailand

Except as specifically permitted, no part of this presentation may be reproduced or distributed in any manner without the prior written permission of Maybank Securities (Thailand) Public Company Limited. (MST") accepts no liability whatsoever for the actions of third parties in this respect.

Due to different characteristics, objectives and strategies of institutional and retail investors, the research products of MST Institutional and Retail Research departments may differ in either recommendation or target price, or both. MST reserves the rights to disseminate MST Retail Research reports to institutional investors who have requested to receive it. If you are an authorised recipient, you hereby tacitly acknowledge that the research reports from MST Retail Research are first produced in Thai and there is a time lag in the release of the translated English version.

The disclosure of the survey result of the Thai Institute of Directors Association ("IOD") regarding corporate governance is made pursuant to the policy of the Office of the Securities and Exchange Commission. The survey of the IOD is based on the information of a company listed on the Stock Exchange of Thailand and the market for Alternative Investment disclosed to the public and able to be accessed by a general public investor. The result, therefore, is from the perspective of a third party. It is not an evaluation of operation and is not based on inside information. The survey result is as of the date appearing in the Corporate Governance Report of Thai Listed Companies. As a result, the survey may be changed after that date. MST does not confirm nor certify the accuracy of such survey result.

The disclosure of the Anti-Corruption Progress Indicators of a listed company on the Stock Exchange of Thailand, which is assessed by Thaipat Institute, is made in order to comply with the policy and sustainable development plan for the listed companies of the Office of the Securities and Exchange Commission. Thaipat Institute made this assessment based on the information received from the listed company, as stipulated in the form for the assessment of Anti-corruption which refers to the Annual Registration Statement (Form 56-1), Annual Report (Form 56-2), or other relevant documents or reports of such listed company. The assessment result is therefore made from the perspective of Thaipat Institute that is a third party. It is not an assessment of operation and is not based on any inside information. Since this assessment is only the assessment result as of the date appearing in the assessment result, it may be changed after that date or when there is any change to the relevant information. Nevertheless, MST does not confirm, verify, or certify the accuracy and completeness of the assessment result.

## US

This third-party research report is distributed in the United States ("US") to Major US Institutional Investors (as defined in Rule 15a-6 under the Securities Exchange Act of 1934, as amended) only by Maybank Securities USA Inc ("MSUS"), a broker-dealer registered in the US (registered under Section 15 of the Securities Exchange Act of 1934, as amended). All responsibility for the distribution of this report by MSUS in the US shall be borne by MSUS. This report is not directed at you if Maybank IBG is prohibited or restricted by any legislation or regulation in any jurisdiction from making it available to you. You should satisfy yourself before reading it that MSUS is permitted to provide research material concerning investments to you under relevant legislation and regulations. All U.S. persons receiving and/or accessing this report and wishing to effect transactions in any security mentioned within must do so with: Maybank Securities USA Inc. 400 Park Avenue, 11th Floor, New York, New York 10022, 1-(212) 688-8886 and not with, the issuer of this report.

## UK

This document is being distributed by Maybank Securities (London) Ltd ("MSUK") which is authorized and regulated, by the Financial Conduct Authority and is for Informational Purposes only. This document is not intended for distribution to anyone defined as a Retail Client under the Financial Services and Markets Act 2000 within the UK. Any inclusion of a third party link is for the recipients convenience only, and that the firm does not take any responsibility for its comments or accuracy, and that access to such links is at the individuals own risk. Nothing in this report should be considered as constituting legal, accounting or tax advice, and that for accurate guidance recipients should consult with their own independent tax advisers.

## DISCLOSURES

## Legal Entities Disclosures

Malaysia: This report is issued and distributed in Malaysia by Maybank Investment Bank Berhad (15938- H) which is a Participating Organization of Bursa Malaysia Berhad and a holder of Capital Markets and Services License issued by the Securities Commission in Malaysia. Singapore: This report is distributed in Singapore by MRPL (Co. Reg No 198700034E) which is regulated by the Monetary Authority of Singapore. Indonesia: PT Maybank Sekuritas Indonesia ("PTMSI") (Reg. No. KEP-251/PM/1992) is a member of the Indonesia Stock Exchange and is regulated by the Financial Services Authority (Indonesia). Thailand: MST (Reg. No.0107545000314) is a member of the Stock Exchange of Thailand and is regulated by the Ministry of Finance and the Securities and Exchange Commission. Philippines: Maybank Securities Inc (Reg. No.01-2004-00019) is a member of the Philippines Stock Exchange and is regulated by the Securities and Exchange Commission. Vietnam: Maybank Securities Limited (License Number: 117/GP-UBCK) is licensed under the State Securities Commission of Vietnam. Hong Kong: MIB Securities (Hong Kong) Limited (Central Entity No AAD284) is regulated by the Securities and Futures Commission. India: MIB Securities India Private Limited ("MIBSI") is a participant of the National Stock Exchange of India Limited and the Bombay Stock Exchange and is regulated by Securities and Exchange Board of India ("SEBI") (Reg. No. INX000010538). MIBSI is also registered with SEBI as Category 1 Merchant Banker (Reg. No. INM 000011708) and as Research Analyst (Reg No: INH00000057) US: Maybank Securities USA Inc is a member of/and is authorized and regulated by the FINRA - Broker ID 27861. UK: Maybank Securities (London) Ltd (Reg No 2377538) is authorized and regulated by the Financial Conduct Authority.

# **Disclosure of Interest**

Malaysia: Maybank IBG and its Representatives may from time to time have positions or be materially interested in the securities referred to herein and may further act as market maker or may have assumed an underwriting commitment or deal with such securities and may also perform or seek to perform investment banking services, advisory and other services for or relating to those companies.

Singapore: As of 6 October 2022, Maybank Research Pte. Ltd. and the covering analyst do not have any interest in any companies recommended in this research report.

Thailand: MST may have a business relationship with or may possibly be an issuer of derivative warrants on the securities /companies mentioned in the research report. Therefore, Investors should exercise their own judgment before making any investment decisions. MST, its associates, directors, connected parties and/or employees may from time to time have interests and/or underwriting commitments in the securities mentioned in this report.

Hong Kong: As of 6 October 2022, MIB Securities (Hong Kong) Limited and the authoring analyst do not have any interest in any companies recommended in this research report.

India: As of 6 October 2022, and at the end of the month immediately preceding the date of publication of the research report, MIBSI, authoring analyst or their associate / relative does not hold any financial interest or any actual or beneficial ownership in any shares or having any conflict of interest in the subject companies except as otherwise disclosed in the research report. In the past twelve months MIBSI and authoring analyst or their associate did not receive any compensation or other benefits from the subject companies or third party in connection with the research report.

Maybank IBG may have, within the last three years, served as manager or co-manager of a public offering of securities for, or currently may make a primary market in issues of, any or all of the entities mentioned in this report or may be providing, or have provided within the previous 12 months, significant advice or investment services in relation to the investment concerned or a related investment and may receive compensation for the services provided from the companies covered in this report.

# OTHERS

# Analyst Certification of Independence

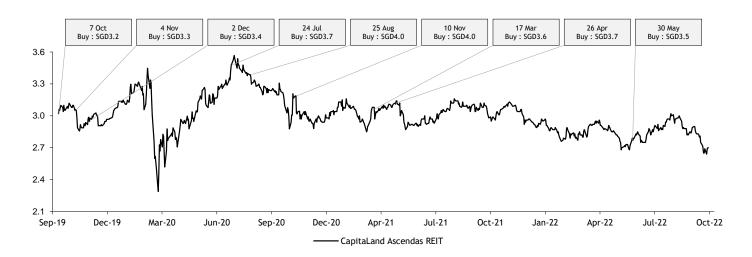
The views expressed in this research report accurately reflect the analyst's personal views about any and all of the subject securities or issuers; and no part of the research analyst's compensation was, is or will be, directly or indirectly, related to the specific recommendations or views expressed in the report.

## Reminder

Structured securities are complex instruments, typically involve a high degree of risk and are intended for sale only to sophisticated investors who are capable of understanding and assuming the risks involved. The market value of any structured security may be affected by changes in economic, financial and political factors (including, but not limited to, spot and forward interest and exchange rates), time to maturity, market conditions and volatility and the credit quality of any issuer or reference issuer. Any investor interested in purchasing a structured product should conduct its own analysis of the product and consult with its own professional advisers as to the risks involved in making such a purchase.

No part of this material may be copied, photocopied or duplicated in any form by any means or redistributed without the prior consent of Maybank IBG.

## Historical recommendations and target price: CapitaLand Ascendas REIT (CAREIT SP)



### **Definition of Ratings**

Maybank IBG Research uses the following rating system

BUY	Return is expected to be above 10% in the next 12 months (including dividends)
-----	--

- HOLD Return is expected to be between 0% to 10% in the next 12 months (including dividends)
- SELL Return is expected to be below 0% in the next 12 months (including dividends)

#### **Applicability of Ratings**

The respective analyst maintains a coverage universe of stocks, the list of which may be adjusted according to needs. Investment ratings are only applicable to the stocks which form part of the coverage universe. Reports on companies which are not part of the coverage do not carry investment ratings as we do not actively follow developments in these companies.

# 👩 Malaysia

Maybank Investment Bank Berhad (A Participating Organisation of Bursa Malaysia Securities Berhad) 33rd Floor, Menara Maybank, 100 Jalan Tun Perak, 50050 Kuala Lumpur Tel: (603) 2059 1888; Fax: (603) 2078 4194

Stockbroking Business: Level 8, Tower C, Dataran Maybank, No.1, Jalan Maarof 59000 Kuala Lumpur Tel: (603) 2297 8888 Fax: (603) 2282 5136

## 👩 Sales Trading

Kevin Foy Regional Head Sales Trading kevinfoy@maybank.com Tel: (65) 6636-3620 US Toll Free: 1-866-406-7447

Indonesia Helen Widjaja helen.widjaja@maybank.com (62) 21 2557 1188

Philippines Keith Roy keith\_roy@maybank.com Tel: (63) 2 848-5288

# 📀 Singapore

Maybank Securities Pte Ltd Maybank Research Pte Ltd 50 North Canal Road Singapore 059304

Tel: (65) 6336 9090

# 👩 Indonesia

PT Maybank Sekuritas Indonesia Sentral Senayan III, 22<sup>nd</sup> Floor Jl. Asia Afrika No. 8 Gelora Bung Karno, Senayan Jakarta 10270, Indonesia

Tel: (62) 21 2557 1188 Fax: (62) 21 2557 1189

### 👩 Thailand

Maybank Securities (Thailand) PCL 999/9 The Offices at Central World, 20<sup>th</sup> - 21<sup>st</sup> Floor, Rama 1 Road Pathumwan, Bangkok 10330, Thailand

Tel: (66) 2 658 6817 (sales) Tel: (66) 2 658 6801 (research)

London Greg Smith gsmith@maybank.co.uk Tel: (44) 207-332-0221

India Sanjay Makhija sanjaymakhija@maybank.com Tel: (91)-22-6623-2629 👩 London

Maybank Securities (London) Ltd PNB House 77 Queen Victoria Street London EC4V 4AY, UK

Tel: (44) 20 7332 0221 Fax: (44) 20 7332 0302

# 🌏 India

MIB Securities India Pte Ltd 1101, 11<sup>th</sup> floor, A Wing, Kanakia Wall Street, Chakala, Andheri -Kurla Road, Andheri East, Mumbai City - 400 093, India

Tel: (91) 22 6623 2600 Fax: (91) 22 6623 2604

# 🌏 Vietnam

Maybank Securities Limited Floor 10, Pearl 5 Tower, 5 Le Quy Don Street, Vo Thi Sau Ward, District 3 Ho Chi Minh City, Vietnam

Tel : (84) 28 44 555 888 Fax : (84) 28 38 271 030

# 📀 Hong Kong

MIB Securities (Hong Kong) Limited 28/F, Lee Garden Three, 1 Sunning Road, Causeway Bay, Hong Kong

Tel: (852) 2268 0800 Fax: (852) 2877 0104

# 👩 Philippines

Maybank Securities Inc 17/F, Tower One & Exchange Plaza Ayala Triangle, Ayala Avenue Makati City, Philippines 1200

Tel: (63) 2 8849 8888 Fax: (63) 2 8848 5738

www.maybank.com/investment-banking www.maybank-keresearch.com