

6.1%

5.8%

# Frencken Group Ltd (FRKN SP) Strong semi-con sales

# Top Pick: Maintain BUY with a higher TP of SGD1.34

Our channel checks show that Frencken is benefiting from strong orders from its semi-con customers, especially its European customers. We expect orders to increase by 30% from this customer in 1H25 and 2H25 will likely be dependent on orders from its American customer. As a result, we believe the outlook for 1H25 to be stronger than we initially expected and will likely benefit more if the highly anticipated semi-con recovery happens in 2H25. As a result, we raise our TP to SGD1.34 from SGD1.20, based on a blended 12x FY25/26E P/E instead of 12x FY25E to standardise our valuation methodology across semi-con SG names. Frencken remains our Top Pick in the Singapore tech sector.

# Semi-con sales likely to be stronger in 1H25

Management expects its semi-con sales to increase in 1H25E from 2H24, especially in Asia and continue to gain more wallet share of its key customers in the front-end equipment sector. From our channel checks, we believe Frencken is benefitting from more orders from its European customers and we expect sales from this customer to increase by 30% in 1H25. For 2H25E, we expect semi-con sales to fare much better along with the expected semi-con uplift, but we may have to wait until Apr/May'25 for more clarity.

# Singapore potential expansion points to more growth

To cater to new and expanded existing programmes, as well as future business growth, Frencken is considering enhancing and expanding its production resources in Singapore due to its strong intellectual property laws to increase efficiency, capacity and capabilities, especially as one of its key semi-con customers is also expanding in Singapore. This is likely to cost SGD40-60m and 2 years to complete. In the US, a new facility will be inaugurated in 1H25. This will expand the US operation's production capacity to support growth of the existing business and to capitalise on future opportunities.

## Top Pick in our Singapore tech universe

We continue to like Frencken and believe it will remain a key beneficiary of the recovery of the semi-conductor industry. However, with the ongoing macro uncertainty and Trump's tariffs, we believe customer demand may be impacted. Nonetheless, it remains our top Singapore tech pick.

FYE Dec (SGD m)	FY23A	FY24A	FY25E	FY26E	FY27E
Revenue	743	794	874	1,005	1,156
EBITDA	80	91	89	105	122
Core net profit	32	37	43	54	67
Core FDEPS (cts)	7.6	8.7	10.0	12.7	15.7
Core FDEPS growth(%)	(37.4)	14.3	15.5	27.0	23.8
Net DPS (cts)	2.3	2.6	3.0	3.8	4.7
Core FD P/E (x)	17.8	13.0	10.3	8.1	6.5
P/BV (x)	1.4	1.1	0.9	0.9	0.8
Net dividend yield (%)	1.7	2.3	2.9	3.7	4.6
ROAE (%)	8.2	8.9	9.6	11.3	12.8
ROAA (%)	4.4	5.0	5.5	6.5	7.5
EV/EBITDA (x)	6.6	4.5	2.7	3.7	2.3
Net gearing (%) (incl perps)	net cash				
Consensus net profit	-	-	42	45	48
MIBG vs. Consensus (%)	-	-	2.1	22.2	41.0

Jarick Seet jarick.seet@maybank.com (65) 6321 5848

# **BUY**

Share Price SGD 1.03

12m Price Target SGD 1.34 (+34%)

Previous Price Target SGD 1.20

### **Company Description**

Frencken manufactures components and modules for various industries including semiconductor, life sciences, automotive and industrial automation.

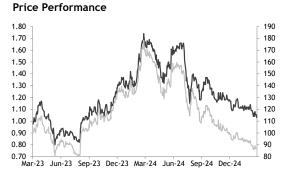
### **Statistics**

52w high /low (SCD)

32W High/tow (3GD)	1.09/ 1.03
3m avg turnover (USDm)	1.8
Free float (%)	59.8
Issued shares (m)	426
Market capitalisation	SGD438.9M
	USD330M
Major shareholders:	
Micro Compact Sdn. Bhd.	6.2%

### GOOI FAMILY

Precico Holdings Sdn. Bhd.



Frencken Group - (LHS, SGD) ——Frencken Group / Straits Times Index - (RHS, %)

	-1M	-3M	-12M
Absolute (%)	(6)	(13)	(38)
Relative to index (%)	(7)	(15)	(50)

Source: FactSet



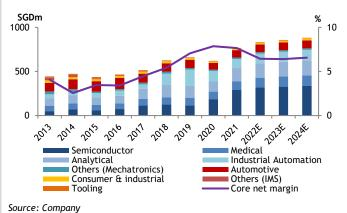
Co. Reg No: 198700034E MICA (P): 099/03/2012

# Maybank

# **Value Proposition**

- Technology hardware manufacturer that specialises in complex components.
- High-mix, low-volume, high complexity for mechatronics segment.
- Customers are sticky, given: i) decades-long working relationships; ii) complementary competencies; and iii) mutual dependency (sole-source for some critical products). We expect Frencken to leverage its relationships with customers to introduce products with greater value-add, in turn driving margins further.

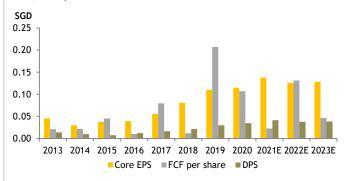
### Diverse end markets



# **Financial Metrics**

- Over the medium term, we expect earnings to be driven by revenue growth and margin optimisation through new products and improving efficiencies.
- Net cash balance sheet and strong cash flow should provide resilience amid economic uncertainty.
- Historically pays out 30% of earnings as dividends. We expect this trend to continue.

### EPS, FCF per share and DPS



Source: Company

# **Price Drivers**



Source: Company, Maybank IBG Research

- General de-rating of the Singapore tech sector amid initial US-China tensions.
- 2. Reported FY18 core net profit of SGD34m (+47% YoY) on strength from industrial automation.
- Reported 3Q19 core net profit of SGD31m (+35%) on strength from industrial automation and semiconductor. General tech sector rerating amid initial signs of global semiconductor recovery.
- 4. Frencken's semiconductor segment is a beneficiary of chip shortages.
- 5. Tech sector derating drove share price lower; 1Q22 net profit fell 12.6% YoY on margin pressures amid inflation and other supply chain challenges.

# **Swing Factors**

# Upside

- Stronger-than-expected semiconductor and industrial automation contributions.
- Robust margin accretion from new products and improving efficiencies.
- Improving institutional interest, which could help the stock re-rate towards peers' valuations.

### Downside

- Drop in demand.
- Supply chain disruptions that impede Frencken's production ability and revenue recognition.
- Lower-than-expected dividend pay-out.

jarick.seet@maybank.com

Frencken Group Ltd





jarick.seet@maybank.com

Risk Rating & Score <sup>1</sup>	na
Score Momentum <sup>2</sup>	na
Last Updated	na
Controversy Score <sup>3</sup>	na

# **Business Model & Industry Issues**

- The nature of Frencken's business in the electronics and automotive manufacturing supply chains exposes it to risks including environmental, workplace safety, and conflict of interest. Frencken has not faced any fines or non-monetary sanctions pertaining environmental nor socioeconomic laws and regulations in 2021.
- From an environment perspective, Frencken's Eco-PVD offering can be seen as a more environmentally friendly approach for automotive coating. While Frencken does not use recycled materials currently, it may do so in the future subject to customers' requirements.
- From a governance and socioeconomic perspective, Frencken is adopting industry best practices, including those set by customers, as these facilitate smooth business.

# Material E issues

- Environmental risks Frencken's production process involves non-renewable materials and waste generation.
   Non-compliance of rules and laws may severely impact the environment of local communities.
- In 2021, Frencken had zero fines and non-monetary sanctions for non-compliance with environmental laws and/or regulations.
- Areas for potential improvement include: i) increased use of recycled materials, contingent on customer approval; and ii) increased efficiency of water and electric usage.
- Opportunities Frencken's proprietary eco-PVD coating technology is more environmentally friendly than traditional PVD methods. Frencken is optimistic of longterm prospects for this offering.

# Material S issues

- Employee health and safety risks. Frencken benchmarks its
  occupational safety and health practices against industry
  best practices. E.g. the Bangi (Malaysia) plant is in
  compliance with Agilent Supplier Environmental, Health
  and Safety and Social Responsibility guidelines.
- Employee safety remains of paramount importance for Frencken with proper mitigation measures implemented.
- In 2021, Frencken's injury rate was 0%. (2019: 0.15%).
   Employees underwent an average of 1.2-17 hours of training in 2021 across technical, occupational health and safety and strategic topics.
- Male employees account for 66% of the workforce.
- Socioeconomic risks. To ensure smooth business operations, Frencken: i) adheres to all applicable laws and regulations; and ii) upholds strong ethical standards. This safeguards trust with stakeholders and avoids liability due to noncompliance.

# Key G metrics and issues

- The board consists of six directors, of whom one is an executive director (CEO), one is a non-executive, nonindependent chairman, and four are independent (67%). All directors are male.
- The nominating, audit and remuneration committees are chaired by independent directors.
- Chairman Mr. Gooi Soon Chai's deemed stake in the company is c.22%.
- Three independent directors have served more than nine years from date of appointments. Frencken states that their independence is not in any way affected by their length of service.
- Professional background of independent directors includes law, accounting, consultancy and electronics engineering.
- Key management/ directors' compensation accounted for 3.4%/1.4% of total employee compensation in 2021. (2019: 3.8%/1.3%).
- Auditor is Deloitte & Touche LLP which was appointed in 2014.
- Former non-independent non-executive chairman Mr. Larry Low resigned in 2016 and pared his stake from 8.14% to 4.74% in 2018. Mr. Low is the father of fugitive Jho Low. However, this development has no impact to the governance nor operations of the company as current management and board are independent of Mr. Low.

<u>Risk Rating & Score</u> - derived by Sustainalytics and assesses the company's exposure to unmanaged ESG risks. Scores range between 0 - 50 in order of increasing severity with low/high scores & ratings representing negligible/significant risk to the company's enterprise value, respectively, from ESG-driven financial impacts. <u>\*Score Momentum</u> - indicates changes to the company's score since the last update - a <u>negative</u> integer indicates a company's score; a positive integer indicates a deterioration. <u>\*Scontroversy Score\*</u> - reported periodically by Sustainalytics in the event of material ESG-related incident(s), with the impact severity scores of these events ranging from Category 0-5 (0 - no reports; 1 - negligible risks; ...; 5 - poses serious risks & indicative of potential structural deficiencies at the company).



	Quantitative Parameters (Score: 32)							
Particulars		Unit	2019	2019 2020		Venture SG (2023)		
Scope 1 emissions		tCO2e	NA	NA	NA	2,659		
	Scope 2 emissions	tCO2e	NA	NA	NA	NA		
	Total	tCO2e	NA	NA	NA	161,054		
	Scope 3 emissions (operational)	tCO2e	NA	NA	NA	NA		
	Total	tCO2e	NA	NA	NA	161,054		
E	GHG intensity (Scope 1 and 2)	KgCO2e/emp	NA	NA	NA	26.77		
_	Energy consumption	%/unit of sales	4.38	NA	NA	43.92		
	Water consumption	%/unit of sales	0.11	NA	NA	0.25		
	Recycled waste generated	Metric tonnes	17	NA	NA	219		
	% of women in workforce	%	34%	31.82%	32%	55%		
	Economic value generated and distributed	SGD'000	767.069	786.107	742.859	312322		
S	Average training hours by gender (women)	Number	6.3	NA	NA	34.8		
	New employees hired by gender (women)	%	NA	NA	NA	16%		
	Total training hours	hrs	11499	NA	NA	399591.6		
	Key operations assessed for risks related to corruption	%	100	100	100	100		
	MD/CEO salary as % of reported net profit	%	4.72	6.44	2.98	2.41		
	Board salary as % of reported net profit	%	2.29	2.25	1.7	0.27		
G	Independent directors on the Board	%	75%	<b>75</b> %	75%	63%		
	Female directors on the Board	%	0	0	25%	43%		

### Qualitative Parameters (Score: 67)

- a) Is there an ESG policy in place and is there a standalone ESG committee or is it part of the risk committee? Yes, Frencken added Ethical Sustainable Profitable Growth to the tag line, signalling the start of its sustainability journey called "Frencken\*Sustain\*Life" (FSL). FSL is its Environment Social Governance programme, managed by its board and key management team, which will prioritize returns to stakeholders.
- b) Is the senior management salary linked to fulfilling ESG targets?

Yes. The BSC KPI's are accessed on an annual basis during management review meetings.

- Does the company follow the task force of climate related disclosures (TCFD) framework for ESG reporting?
   Yes
- d) Does the company have a mechanism to capture Scope 3 emissions which parameters are captured? No
- e) What are the 2-3 key carbon mitigation/water/waste management strategies adopted by the company?

For new shipments, Frencken reuses cartons and plastic pallets returned by customers. In this way, it aligns with its customer's efforts in reducing plastic and paper waste to landfill as their global supply chain partner. To reduce their carbon footprint and build greater business sustainability, solar energy panels have been installed at its factories in Chuzhou (China), Selangor (Malaysia) and Thailand.

f) Does carbon offset form part of the net zero/carbon neutrality target of the company? No

Target (Score: 33)				
Particulars	Target	Achieved		
Less than 0.20% of water consumption per sale value	0.20%	NA		
Less than 7% of electricity consumption per sale value	7.00%	NA		
Briefings to present quarterly and FY results	100%	100%		
Carbon neutrality/net zero	NA	NA		
Impact				
NA				
Overall Score: 41				
As per our ESG matrix, Frencken Group (FRKN SP) has an overall score of 41.				

ESG score	Weights	Scores	Final Score
Quantitative	50%	32	16
Qualitative	25%	67	17
Target	25%	33	8
Total			41

As per our ESG assessment, FRKN has an established framework, internal policies, and tangible medium/long-term targets but needs to make major headway in improving its quantitative "E" metrics, especially disclosing on GHG emissions. FRKN's overall ESG score is 41, which makes its ESG rating below average in our view (average ESG rating = 50).

FYE 31 Dec	FY23A	FY24A	FY25E	FY26E	FY27E
Key Metrics					
P/E (reported) (x)	13.6	16.0	10.3	8.1	6.5
Core P/E (x)	17.8	13.0	10.3	8.1	6.5
Core FD P/E (x)	17.8	13.0	10.3	8.1	6.5
P/BV (x)	1.4	1.1	0.9	0.9	0.8
P/NTA (x)	1.4	1.1	0.9	0.9	0.8
Net dividend yield (%)	1.7	2.3	2.9	3.7	4.6
FCF yield (%)	3.9	7.3	32.6	nm	29.1
EV/EBITDA (x)	6.6	4.5	2.7	3.7	2.3
EV/EBIT (x)	11.4	8.0	4.2	5.5	3.2
INCOME STATEMENT (SGD m)	742.0	70.4.3	072.0	4 00 4 0	4.455.4
Revenue	742.9	794.3	873.8	1,004.8	1,155.6
EBITDA	80.3	91.3	89.1	104.8	122.2
Depreciation	(34.0)	(39.8)	(31.7)	(33.5)	(35.3)
Amortisation	0.0	0.0	0.0	0.0	0.0
EBIT	46.3	51.5	57.4	71.3	86.9
Net interest income /(exp)	(4.8)	(5.5)	(5.5)	(5.5)	(5.5)
Associates & JV	0.0	(0.0)	0.0	0.0	0.0
Exceptionals	0.0	0.0	0.0	0.0	0.0
Other pretax income	0.0	0.0	0.0	0.0	0.0
Pretax profit	41.5	46.0	51.9	65.8	81.4
ncome tax	(9.6)	(9.4)	(8.8)	(11.2)	(13.8)
Minorities	0.5	0.5	(0.2)	(0.2)	(0.2)
Discontinued operations	0.0	0.0	0.0	0.0	0.0
Reported net profit	32.5	37.1	42.9	54.4	67.4
Core net profit	32.5	37.1	42.9	54.4	67.4
BALANCE SHEET (SGD m)					
Cash & Short Term Investments	142.6	159.2	289.7	141.1	249.1
Accounts receivable	171.2	137.8	149.5	180.9	199.0
nventory	203.4	226.5	185.9	285.0	253.5
•	129.8	120.0	102.1	127.1	152.1
Property, Plant & Equip (net) ntangible assets	21.3	22.0	22.0	22.0	22.0
nvestment in Associates & JVs	0.0	0.0	0.0	0.0	0.0
Other assets	66.9	69.7	82.8	83.8	83.8
Total assets	735.3	735.1	832.0	840.0	959.6
	91.6	86.5	86.5	86.5	86.5
ST interest bearing debt		94.5	161.2		203.1
Accounts payable	124.8			130.8	
LT interest bearing debt	0.5	0.1	0.1	0.1	0.1
Other liabilities	113.0	117.0	117.0	117.0	117.0
Total Liabilities	330.0	297.6	364.3	334.0	406.2
Shareholders Equity	401.2	434.0	464.0	502.1	549.3
Minority Interest	4.0	3.5	3.7	3.9	4.1
Total shareholder equity	405.3	437.5	467.7	506.0	553.4
Total liabilities and equity	735.3	735.1	832.0	840.0	959.6
CASH FLOW (SGD m)					
Pretax profit	41.5	46.0	51.9	65.8	81.4
Depreciation & amortisation	34.0	39.8	31.7	33.5	35.3
Adj net interest (income)/exp	0.0	0.0	0.0	0.0	0.0
Change in working capital	(14.8)	(29.7)	82.4	(161.9)	85.6
Cash taxes paid	(11.8)	(8.1)	(8.8)	(11.2)	(13.8)
Other operating cash flow	0.0	0.0	0.0	0.0	0.0
Cash flow from operations	49.0	48.1	157.2	(73.7)	188.5
Capex	(26.3)	(13.0)	(13.8)	(58.5)	(60.3)
•	22.6		143.4		
Free cash flow		35.1		(132.2)	128.2
Dividends paid	(15.5)	(9.7)	(12.9)	(16.3)	(20.2)
Equity raised / (purchased)	0.0	0.1	0.0	0.0	0.0
Change in Debt	(20.3)	(5.9)	0.0	0.0	0.0
Other invest/financing cash flow	(0.0)	(0.0)	0.0	0.0	0.0
Effect of exch rate changes	(4.9)	3.9	0.0	0.0 (148.6)	0.0
Net cash flow	(18.1)	23.4	130.5		108.0

FYE 31 Dec	FY23A	FY24A	FY25E	FY26E	FY27E
Key Ratios					
Growth ratios (%)					
Revenue growth	(5.5)	6.9	10.0	15.0	15.0
EBITDA growth	(14.9)	13.8	(2.5)	17.7	16.6
EBIT growth	(30.5)	11.2	11.4	24.3	21.9
Pretax growth	(34.1)	10.8	12.7	26.8	23.7
Reported net profit growth	(37.4)	14.3	15.5	27.0	23.8
Core net profit growth	(37.4)	14.3	15.5	27.0	23.8
Profitability ratios (%)					
EBITDA margin	10.8	11.5	10.2	10.4	10.6
EBIT margin	6.2	6.5	6.6	7.1	7.5
Pretax profit margin	5.6	5.8	5.9	6.6	7.0
Payout ratio	30.0	30.0	30.0	30.0	30.0
DuPont analysis					
Net profit margin (%)	4.4	4.7	4.9	5.4	5.8
Revenue/Assets (x)	1.0	1.1	1.1	1.2	1.2
Assets/Equity (x)	1.8	1.7	1.8	1.7	1.7
ROAE (%)	8.2	8.9	9.6	11.3	12.8
ROAA (%)	4.4	5.0	5.5	6.5	7.5
Liquidity & Efficiency					
Cash conversion cycle	126.9	125.8	96.7	96.7	96.7
Days receivable outstanding	71.3	70.0	59.2	59.2	59.2
Days inventory outstanding	120.6	114.0	98.6	98.6	98.6
Days payables outstanding	65.1	58.1	61.2	61.2	61.2
Dividend cover (x)	3.3	3.3	3.3	3.3	3.3
Current ratio (x)	1.9	2.2	2.1	2.2	2.0
Leverage & Expense Analysis					
Asset/Liability (x)	2.2	2.5	2.3	2.5	2.4
Net gearing (%) (incl perps)	net cash				
Net gearing (%) (excl. perps)	net cash				
Net interest cover (x)	9.6	9.4	10.5	13.0	15.9
Debt/EBITDA (x)	1.1	0.9	1.0	0.8	0.7
Capex/revenue (%)	3.5	1.6	1.6	5.8	5.2
Net debt/ (net cash)	(50.6)	(72.6)	(203.1)	(54.5)	(162.5

Source: Company; Maybank IBG Research

March 12, 2025 6



# **Research Offices**

### **ECONOMICS**

Suhaimi ILIAS Chief Economist Malaysia | Philippines | Global (603) 2297 8682 suhaimi\_ilias@maybank-ib.com

CHUA Hak Bin

Regional Thematic Macroeconomist (65) 6231 5830 chuahb@maybank.com

Erica TAY China | Thailand (65) 6231 5844 erica.tay@maybank.com

Brian LEE Shun Rong Indonesia | Singapore | Vietnam (65) 6231 5846 brian.lee1@maybank.com

Fatin Nabila MOHD ZAINI Malaysia | Philippines (603) 2297 8685

fatinnabila.mohdzaini@maybank-ib.com

Luong Thu Huong (65) 6231 8467 hana.thuhuong@maybank.com

(65) 6231 5843 jiayu.lee@maybank.com

### FX

Head of FX Research (65) 6320 1379 saktiandi@maybank.com

Saktiandi SUPAAT

Fiona I IM (65) 6320 1374 fionalim@maybank.com

Alan LAU, CFA (65) 6320 1378 alanlau@maybank.com

Shaun LIM (65) 6320 1371 shaunlim@maybank.com

### STRATEGY

Anand PATHMAKANTHAN

(603) 2297 8783 anand.pathmakanthan@maybank-ib.com

# FIXED INCOME

Winson PHOON, FCA Head of Fixed Income (65) 6231 5831 winsonphoon@maybank.com

(603) 2074 7606 jingying.soh@maybank.com

### PORTFOLIO STRATEGY

ONG Seng Yeov (65) 6231 5839 ongsengyeow@maybank.com

(603) 2297 8888 lim.tzekhang@maybank.com

### MIBG SUSTAINABILITY RESEARCH

Head of Sustainability Research (91) 22 4223 2632 jigars@maybank.com

Neeray DALAL (91) 22 4223 2606 neerav@mavbank.com

### **REGIONAL EQUITIES**

Anand PATHMAKANTHAN Head of Regional Equity Research (603) 2297 8783 anand.pathmakanthan@maybank-ib.com

WONG Chew Hann, CA Head of ASEAN Equity Research (603) 2297 8686 wchewh@maybank-ib.com

### ΜΑΙ ΔΥSΙΔ

LIM Sue Lin, Co-Head of Research (603) 2297 8612 suelin.lim@maybank-ib.com Equity Strategy

WONG Chew Hann, CA Co-Head of Research (603) 2297 8686 wchewh@mavbank-ib.com

Equity Strategy
 Non-Bank Financials (stock exchange)
 Construction & Infrastructure

Desmond CH'NG, BFP, FCA (603) 2297 8680 desmond.chng@maybank-ib.com • Banking & Finance

ONG Chee Ting, CA (603) 2297 8678 ct.ong@mavbank-ib.com

· Plantations - Regional

YIN Shao Yang, CPA (603) 2297 8916

• Gaming - Regional • Healthcare • Media • Aviation • Non-Bank Financials

TAN Chi Wei. CFA (603) 2297 8690 chiwei.t@maybank-ib.com Power • Telcos

WONG Wei Sum, CFA (603) 2297 8679

weisum@maybank-ib.com
• Property • Glove

(603) 2297 8687 jade.tam@maybank-ib.com

Consumer Staples & Discretionary

Nur Farah SYIFAA (603) 2297 8675

nurfarahsyifaa.mohamadfuad@maybank-ib.com
• Renewable Energy • REITs

LOH Yan Jin

(603) 2297 8687 lohyanjin.loh@maybank-ib.com

· Ports · Automotive

Jeremie YAP (603) 2297 8688

jeremie.yap@maybank-ib.com
• Oil & Gas • Petrochemicals

Nur Natasha ARIZA (603) 2297 8691

natashaariza.aizarizal@maybank-ib.com

Lucas SIM

(603) 2082 6824 lucas.sim@maybank-ib.com • Technology (EMS) Arvind JAYARATNAM

(603) 2297 8692 arvind.jayaratnam@maybank.com Technology (Semicon & Software)

TEE Sze Chiah Head of Retail Research (603) 2082 6858

szechiah.t@maybank-ib.com Retail Research

(603) 2082 8769 amirah.azmi@maybank-ib.com
• Retail Research

Amirul RUSYDY, CMT (603) 2297 8694 rusydy.azizi@maybank-ib.com
• Chartist

### SINGAPORE

Thilan WICKRAMASINGHE Head of Research (65) 6231 5840 thilanw@maybank.com
• Strategy • Consumer
• Banking & Finance - Regional

Eric ONG (65) 6231 5849

ericong@maybank.com
• Healthcare • Transport • SMIDs

Jarick SEET (65) 6231 5848 jarick.seet@maybank.com • Technology • SMIDs

Krishna GUHA (65) 6231 5842

krishna.guha@maybank.com • REITs • Industrials

(65) 6231 5837

hussaini.saifee@maybank.com
• Telcos • Internet

### PHILIPPINES

Kervin Laurence SISAYAN Head of Research (63) 2 5322 5005 kervin.sisayan@maybank.com • Strategy • Banking & Finance • Telcos

Daphne SZE (63) 2 5322 5008 daphne.sze@maybank.com

Consumer

Raffy MENDOZA (63) 2 5322 5010 joserafael.mendoza@maybank.com
• Property • REITs • Gaming

Michel ALONSO

(63) 2 5322 5007 michelxavier.alonso@maybank.com • Conglomerates

Germaine GUINTO

(63) 2 5322 5006 germaine.guinto@maybank.com

Utilities

Ronalyn Joyce LALIMO (63) 2 5322 5009 rona.lalimo@maybank.com

SMIDs

### VIETNAM

Quan Trong Thanh Head of Research (84 28) 44 555 888 ext 8184 thanh.quan@maybank.com • Strategy • Banks

Hoang Huy, CFA (84 28) 44 555 888 ext 8181 hoanghuy@maybank.com • Strategy • Technology

Le Nguyen Nhat Chuyen (84 28) 44 555 888 ext 8082 chuyen.le@maybank.com • Oil & Gas • Logistics

Nguyen Thi Sony Tra Mi (84 28) 44 555 888 ext 8084 trami.nguyen@maybank.com
Consumer Discretionary

Tran Thi Thanh Nhan (84 28) 44 555 888 ext 8088 nhan.tran@maybank.com
Consumer Staples

Nguyen Le Tuan Loi (84 28) 44 555 888 ext 8182 loi.nguyen@maybank.com

Property

Nguyen Thanh Hai (84 28) 44 555 888 ext 8081 thanhhai.nguyen@maybank.com
• Industrials

Nguyen Thanh Lam (84 28) 44 555 888 ext 8086 thanhlam.nguyen@maybank.com
Retail Research

### INDONESIA

Jeffrosenberg CHENLIM Head of Research (62) 21 8066 8680 jeffrosenberg.lim@maybank.com

• Strategy • Banking & Finance • Property

Willy GOUTAMA (62) 21 8066 8688 willy.goutama@maybank.com • Consumer

Etta Rusdiana PUTRA

(62) 21 8066 8683 etta.putra@maybank.com
• Telcos • Internet • Construction

Paulina MARGARFTA (62) 21 8066 8690 paulina.tjoa@maybank.com • Autos • Healthcare

Jocelyn SANTOSO (62) 21 8066 8689

iocelvn.santoso@mavbank.com Consumer Hasan BARAKWAN

(62) 21 8066 2694 hasan.barakwan@maybank.com Metals & Mining • Oil & Gas

Faiq ASAD (62) 21 8066 8692 faiq.asad@maybank.com • Banking & Finance

Kevin HALIM (62) 21 8066 2687 kevin.halim@maybank.com • Property • Cement

Satriawan HARYONO, CEWA, CTA (62) 21 8066 8682 satriawan@maybank.com Chartist

### THAILAND

Chak REUNGSINPINYA Head of Research (66) 2658 5000 ext 1399 chak.reungsinpinya@maybank.com
• Strategy • Energy

Jesada TECHAHUSDIN, CFA (66) 2658 5000 ext 1395 jesada.t@maybank.com • Banking & Finance

Wasu MATTANAPOTCHANART

Suttatip PEERASUB

Wasu MATTANAPOTCHANART
(66) 2658 5000 ext 1392
wasu.m@maybank.com
• Telcos • Technology (Software) • REITs
• Property • Consumer Discretionary

(66) 2658 5000 ext 1430 suttatip.p@maybank.com • Food & Beverage • Commerce Natchaphon RODJANAROWAN

(66) 2658 5000 ext 1393 natchaphon.rodjanarowan@maybank.com • Utilities • Property Boonyakorn AMORNSANK (66) 2658 5000 ext 1394

boonyakorn.amornsank@maybank.com · Services (Hotels, Transport) Nontapat SAHAKITPINYO (66) 2658 5000 ext 2352 nontapat.sahakitpinyo@maybank.com

Yugi TAKESHIMA (66) 2658 5000 ext 1530 yugi.takeshima@maybank.com
• Technology (EMS & Semicon)

Healthcare

Tanida JIRAPORNKASEMSUK (66) 2658 5000 ext 1396 tanida.jirapornkasemsuk@maybank.com Food & Beverage

7



### APPENDIX I: TERMS FOR PROVISION OF REPORT, DISCLAIMERS AND DISCLOSURES

### **DISCLAIMERS**

This research report is prepared for general circulation and for information purposes only and under no circumstances should it be considered or intended as an offer to sell or a solicitation of an offer to buy the securities referred to herein. Investors should note that values of such securities, if any, may fluctuate and that each security's price or value may rise or fall. Opinions or recommendations contained herein are in form of technical ratings and fundamental ratings. Technical ratings may differ from fundamental ratings as technical valuations apply different methodologies and are purely based on price and volume-related information extracted from the relevant jurisdiction's stock exchange in the equity analysis. Accordingly, investors' returns may be less than the original sum invested. Past performance is not necessarily a guide to future performance. This report is not intended to provide personal investment advice and does not take into account the specific investment objectives, the financial situation and the particular needs of persons who may receive or read this report. Investors should therefore seek financial, legal and other advice regarding the appropriateness of investing in any securities or the investment strategies discussed or recommended in this report.

The information contained herein has been obtained from sources believed to be reliable but such sources have not been independently verified by Maybank Investment Bank Berhad, its subsidiary and affiliates (collectively, "Maybank IBG") and consequently no representation is made as to the accuracy or completeness of this report by Maybank IBG and it should not be relied upon as such. Accordingly, Maybank IBG and its officers, directors, associates, connected parties and/or employees (collectively, "Representatives") shall not be liable for any direct, indirect or consequential losses or damages that may arise from the use or reliance of this report. Any information, opinions or recommendations contained herein are subject to change at any time, without prior notice.

This report may contain forward looking statements which are often but not always identified by the use of words such as "anticipate", "believe", "estimate", "intend", "plan", "expect", "forecast", "predict" and "project" and statements that an event or result "may", "will", "can", "should", "could" or "might" occur or be achieved and other similar expressions. Such forward looking statements are based on assumptions made and information currently available to us and are subject to certain risks and uncertainties that could cause the actual results to differ materially from those expressed in any forward looking statements. Readers are cautioned not to place undue relevance on these forward-looking statements. Maybank IBG expressly disclaims any obligation to update or revise any such forward looking statements to reflect new information, events or circumstances after the date of this publication or to reflect the occurrence of unanticipated events.

Maybank IBG and its officers, directors and employees, including persons involved in the preparation or issuance of this report, may, to the extent permitted by law, from time to time participate or invest in financing transactions with the issuer(s) of the securities mentioned in this report, perform services for or solicit business from such issuers, and/or have a position or holding, or other material interest, or effect transactions, in such securities or options thereon, or other investments related thereto. In addition, it may make markets in the securities mentioned in the material presented in this report. One or more directors, officers and/or employees of Maybank IBG may be a director of the issuers of the securities mentioned in this report to the extent permitted by law.

This report is prepared for the use of Maybank IBG's clients and may not be reproduced, altered in any way, transmitted to, copied or distributed to any other party in whole or in part in any form or manner without the prior express written consent of Maybank IBG and Maybank IBG and its Representatives accepts no liability whatsoever for the actions of third parties in this respect.

This report is not directed to or intended for distribution to or use by any person or entity who is a citizen or resident of or located in any locality, state, country or other jurisdiction where such distribution, publication, availability or use would be contrary to law or regulation. This report is for distribution only under such circumstances as may be permitted by applicable law. The securities described herein may not be eligible for sale in all jurisdictions or to certain categories of investors. Without prejudice to the foregoing, the reader is to note that additional disclaimers, warnings or qualifications may apply based on geographical location of the person or entity receiving this report.

### Malaysia

Opinions or recommendations contained herein are in the form of technical ratings and fundamental ratings. Technical ratings may differ from fundamental ratings as technical valuations apply different methodologies and are purely based on price and volume-related information extracted from Bursa Malaysia Securities Berhad in the equity analysis.

### Singapore

This report has been produced as of the date hereof and the information herein may be subject to change. Maybank Research Pte. Ltd. ("MRPL") in Singapore has no obligation to update such information for any recipient. For distribution in Singapore, recipients of this report are to contact MRPL in Singapore in respect of any matters arising from, or in connection with, this report. If the recipient of this report is not an accredited investor, expert investor or institutional investor (as defined under Section 4A of the Singapore Securities and Futures Act 2001), MRPL shall be legally liable for the contents of this report.

### Thailand

Except as specifically permitted, no part of this presentation may be reproduced or distributed in any manner without the prior written permission of Maybank Securities (Thailand) Public Company Limited. ("MST") accepts no liability whatsoever for the actions of third parties in this respect.

If you are an authorised recipient, you hereby tacitly acknowledge that the research reports from MST Research are first produced in Thai and there is a time lag in the release of the translated English version.

The disclosure of the survey result of the Thai Institute of Directors Association ("IOD") regarding corporate governance is made pursuant to the policy of the Office of the Securities and Exchange Commission. The survey of the IOD is based on the information of a company listed on the Stock Exchange of Thailand and the market for Alternative Investment disclosed to the public and able to be accessed by a general public investor. The result, therefore, is from the perspective of a third party. It is not an evaluation of operation and is not based on inside information. The survey result is as of the date appearing in the Corporate Governance Report of Thai Listed Companies. As a result, the survey may be changed after that date. MST does not confirm nor certify the accuracy of such survey result.

The disclosure of the Anti-Corruption Progress Indicators of a listed company on the Stock Exchange of Thailand, which is assessed by Thaipat Institute, is made in order to comply with the policy and sustainable development plan for the listed companies of the Office of the Securities and Exchange Commission. Thaipat Institute made this assessment based on the information received from the listed company, as stipulated in the form for the assessment of Anti-corruption which refers to the Annual Registration Statement (Form 56-1), Annual Report (Form 56-2), or other relevant documents or reports of such listed company. The assessment result is therefore made from the perspective of Thaipat Institute that is a third party. It is not an assessment of operation and is not based on any inside information. Since this assessment result as of the date appearing in the assessment result, it may be changed after that date or when there is any change to the relevant information. Nevertheless, MST does not confirm, verify, or certify the accuracy and completeness of the assessment result.

### US

This third-party research report is distributed in the United States ("US") to Major US Institutional Investors (as defined in Rule 15a-6 under the Securities Exchange Act of 1934, as amended) only by Wedbush Securities Inc. ("Wedbush"), a broker-dealer registered in the US (registered under Section 15 of the Securities Exchange Act of 1934, as amended). All responsibility for the distribution of this report by Wedbush in the US shall be borne by Wedbush. This report is not directed at you if Wedbush is prohibited or restricted by any legislation or regulation in any jurisdiction from making it available to you. You should satisfy yourself before reading it that Wedbush is permitted to provide research material concerning investments to you under relevant legislation and regulations. All U.S. persons receiving and/or accessing this report and wishing to effect transactions in any security mentioned within must do so with: Wedbush Securities Inc. 1000 Wilshire Blvd, Los Angeles, California 90017, +1 (646) 604-4232 and not with the issuer of this report.



### UK

This document is being distributed by Maybank Securities (London) Ltd ("MSUK") which is authorized and regulated, by the Financial Conduct Authority and is for Informational Purposes only. This document is not intended for distribution to anyone defined as a Retail Client under the Financial Services and Markets Act 2000 within the UK. Any inclusion of a third party link is for the recipients convenience only, and that the firm does not take any responsibility for its comments or accuracy, and that access to such links is at the individuals own risk. Nothing in this report should be considered as constituting legal, accounting or tax advice, and that for accurate guidance recipients should consult with their own independent tax advisers.

### **DISCLOSURES**

### **Legal Entities Disclosures**

Malaysia: This report is issued and distributed in Malaysia by Maybank Investment Bank Berhad (15938- H) which is a Participating Organization of Bursa Malaysia Berhad and a holder of Capital Markets and Services License issued by the Securities Commission in Malaysia. Singapore: This report is distributed in Singapore by MRPL (Co. Reg No 198700034E) which is regulated by the Monetary Authority of Singapore. Indonesia: PT Maybank Sekuritas Indonesia ("PTMSI") (Reg. No. KEP-251/PM/1992) is a member of the Indonesia Stock Exchange and is regulated by the Financial Services Authority (Indonesia). Thailand: MST (Reg. No.0107545000314) is a member of the Stock Exchange of Thailand and is regulated by the Ministry of Finance and the Securities and Exchange Commission. Philippines: Maybank Securities Inc (Reg. No.01-2004-00019) is a member of the Philippines Stock Exchange and is regulated by the Securities and Exchange Commission. Vietnam: Maybank Securities Limited (License Number: 117/GP-UBCK) is licensed under the State Securities Commission of Vietnam. Hong Kong: MIB Securities (Hong Kong) Limited (Central Entity No AAD284) is regulated by the Securities and Futures Commission. India: MIB Securities India Private Limited ("MIBSI") is a participant of the National Stock Exchange of India Limited and the Bombay Stock Exchange and is regulated by Securities and Exchange Board of India ("SEBI") (Reg. No. INZ000010538). MIBSI is also registered with SEBI as Category 1 Merchant Banker (Reg. No. INM 000011708) and as Research Analyst (Reg No: INH000000057). UK: Maybank Securities (London) Ltd (Reg No 2377538) is authorized and regulated by the Financial Conduct Authority.

### Disclosure of Interest

Malaysia: Maybank IBG and its Representatives may from time to time have positions or be materially interested in the securities referred to herein and may further act as market maker or may have assumed an underwriting commitment or deal with such securities and may also perform or seek to perform investment banking services, advisory and other services for or relating to those companies.

Singapore: As of 12 March 2025, Maybank Research Pte. Ltd. and the covering analyst do not have any interest in any companies recommended in this research report.

**Thailand:** MST may have a business relationship with or may possibly be an issuer of derivative warrants on the securities /companies mentioned in the research report. Therefore, Investors should exercise their own judgment before making any investment decisions. MST, its associates, directors, connected parties and/or employees may from time to time have interests and/or underwriting commitments in the securities mentioned in this report.

Hong Kong: As of 12 March 2025, MIB Securities (Hong Kong) Limited and the authoring analyst do not have any interest in any companies recommended in this research report.

India: As of 12 March 2025, and at the end of the month immediately preceding the date of publication of the research report, MIBSI, authoring analyst or their associate / relative does not hold any financial interest or any actual or beneficial ownership in any shares or having any conflict of interest in the subject companies except as otherwise disclosed in the research report. In the past twelve months MIBSI and authoring analyst or their associate did not receive any compensation or other benefits from the subject companies or third party in connection with the research report on any account what so ever except as otherwise disclosed in the research report.

Maybank IBG may have, within the last three years, served as manager or co-manager of a public offering of securities for, or currently may make a primary market in issues of, any or all of the entities mentioned in this report or may be providing, or have provided within the previous 12 months, significant advice or investment services in relation to the investment concerned or a related investment and may receive compensation for the services provided from the companies covered in this report.

### **OTHERS**

### **Analyst Certification of Independence**

The views expressed in this research report accurately reflect the analyst's personal views about any and all of the subject securities or issuers; and no part of the research analyst's compensation was, is or will be, directly or indirectly, related to the specific recommendations or views expressed in the report.

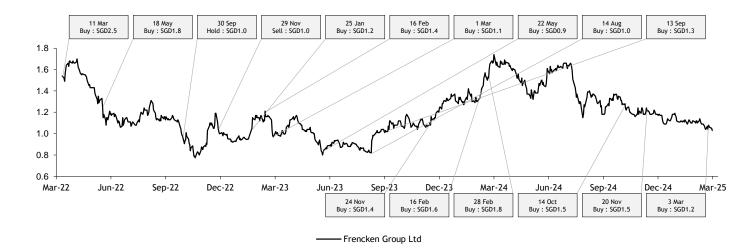
### Reminder

Structured securities are complex instruments, typically involve a high degree of risk and are intended for sale only to sophisticated investors who are capable of understanding and assuming the risks involved. The market value of any structured security may be affected by changes in economic, financial and political factors (including, but not limited to, spot and forward interest and exchange rates), time to maturity, market conditions and volatility and the credit quality of any issuer or reference issuer. Any investor interested in purchasing a structured product should conduct its own analysis of the product and consult with its own professional advisers as to the risks involved in making such a purchase.

No part of this material may be copied, photocopied or duplicated in any form by any means or redistributed without the prior consent of Maybank IBG.

# Maybank

### Historical recommendations and target price: Frencken Group Ltd (FRKN SP)



### **Definition of Ratings**

Maybank IBG Research uses the following rating system

BUY Return is expected to be above 10% in the next 12 months (including dividends)

HOLD Return is expected to be between 0% to 10% in the next 12 months (including dividends)

SELL Return is expected to be below 0% in the next 12 months (including dividends)

### Applicability of Ratings

The respective analyst maintains a coverage universe of stocks, the list of which may be adjusted according to needs. Investment ratings are only applicable to the stocks which form part of the coverage universe. Reports on companies which are not part of the coverage do not carry investment ratings as we do not actively follow developments in these companies.



# Malaysia

Maybank Investment Bank Berhad (A Participating Organisation of Bursa Malaysia Securities Berhad) 33rd Floor, Menara Maybank, 100 Jalan Tun Perak, 50050 Kuala Lumpur

Tel: (603) 2059 1888; Fax: (603) 2078 4194

Stockbroking Business: Level 8, Tower C, Dataran Maybank, No.1, Jalan Maarof

59000 Kuala Lumpur Tel: (603) 2297 8888 Fax: (603) 2282 5136

# Singapore

Maybank Securities Pte Ltd Maybank Research Pte Ltd 50 North Canal Road Singapore 059304

Tel: (65) 6336 9090

# Indonesia

PT Maybank Sekuritas Indonesia Sentral Senayan III, 22nd Floor Jl. Asia Afrika No. 8 Gelora Bung Karno, Senayan Jakarta 10270, Indonesia

Tel: (62) 21 2557 1188 Fax: (62) 21 2557 1189

### Thailand

Maybank Securities (Thailand) PCL 999/9 The Offices at Central World, 20th - 21st Floor, Rama 1 Road Pathumwan. Bangkok 10330, Thailand

Tel: (66) 2 658 6817 (sales) Tel: (66) 2 658 6801 (research)

# Fax: (44) 20 7332 0302

London

**PNB** House

India MIB Securities India Pte Ltd 1101, 11th floor, A Wing, Kanakia Wall Street, Chakala, Andheri -Kurla Road, Andheri East, Mumbai City - 400 093, India

Maybank Securities (London) Ltd

77 Queen Victoria Street

London EC4V 4AY, UK

Tel: (44) 20 7332 0221

Tel: (91) 22 6623 2600 Fax: (91) 22 6623 2604

# Vietnam

Maybank Securities Limited Floor 10, Pearl 5 Tower, 5 Le Quy Don Street, Vo Thi Sau Ward, District 3 Ho Chi Minh City, Vietnam

Tel: (84) 28 44 555 888 Fax: (84) 28 38 271 030

# Hong Kong

MIB Securities (Hong Kong) Limited 28/F, Lee Garden Three, 1 Sunning Road, Causeway Bay, Hong Kong

Tel: (852) 2268 0800 Fax: (852) 2877 0104

# Philippines

Maybank Securities Inc 17/F, Tower One & Exchange Plaza Ayala Triangle, Ayala Avenue Makati City, Philippines 1200

Tel: (63) 2 8849 8888 Fax: (63) 2 8848 5738

# Sales Trading

Indonesia Helen Widjaja helen.widjaja@maybank.com Tel: (62) 21 2557 1188

Philippines Keith Roy

keith\_roy@maybank.com Tel: (63) 2 5322 3184

London Greg Smith gsmith@maybank.com Tel: (44) 207 332 0221

Sanjay Makhija sanjaymakhija@maybank.com Tel: (91) 22 6623 2629

> www.maybank.com/investment-banking www.maybank-keresearch.com